EUROHOLD BULGARIA

INTERIM CONDENSED CONSOLIDATED REPORT



31 March 2024

INTERIM CONDENSED CONSOLIDATED REPORT

containing information on important events that occurred during the period 1 January - 31 March 2024 pursuant to Article 100o, paragraph 4, item 2 of the POSA

CONTENT

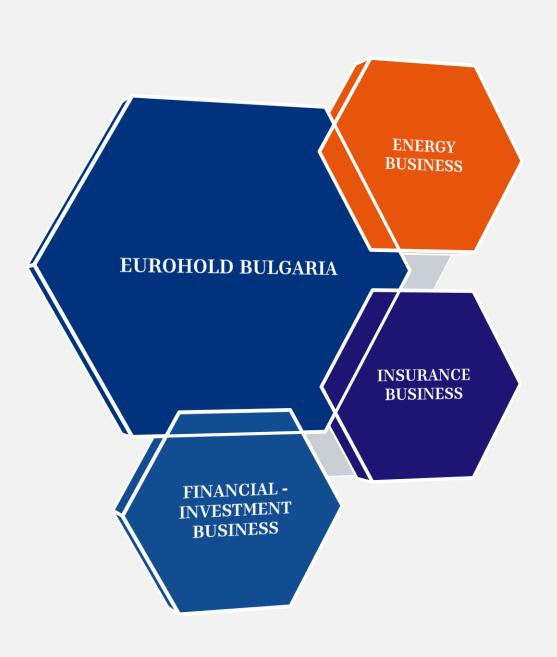
- 1. Interim condensed consolidated activity report as at 31 March 2024
- 2. Interim condensed consolidated financial statements as at 31 March 2024
- 3. Notes to the interim condensed consolidated financial statements
- 4. Internal information
- 5. Additional information
- 6. Appendix 4
- 7. Declarations by the responsible persons

For further information on the following:
About Us
Structure
Corporate Governance
Information for investors
Communication and Media please visit:
www.eurohold.bg





31 March 2024



1

INTERIM CONDENSED CONSOLIDATED ACTIVITY REPORT

as of March 31, 2024



OPERATIONAL AND FINANCIAL REVIEW

BUSINESS HIGHLIGHTS

EUROHOLD GROUP,

- is a leading independent business group in Central and Southeastern Europe (CEE/SEE) with leading positions in the energy and insurance business:
 - » one of the largest energy groups in Bulgaria Electrohold Group
 - » insurer from CEE and SEE with leading positions in Bulgaria Euroins Insurance Group (EIG)
- has an experienced management team and management at all business levels
- is guided by a high level of corporate governance in line with the best practices
- Eurohold Bulgaria AD (parent company) is a public joint stock company within the meaning of Bulgarian Public Offering of Securities Act. The company's shares are registered for trading on:
 - » Bulgarian Stock Exchange (BSE) code EUBG
 - » Warsaw Stock Exchange (WSE) code EHG

MARCH 2024

BUSINESS HIGHLIGHTS

- √ 3 business segments
- √ 4 subsidiaries
- √ 2 specially created companies for the development of the energy business
- √ 17 operating companies
- √ 1 associated company
- √ 12 countries in Europe
- √ 9 400 shareholders
- √ 28 years of history

STRATEGIC ASSETS:

Eastern Electric Company II B.V. - energy

One of the largest energy groups in Bulgaria.

Euroins Insurance Group - insurance

Company uniting the group's insurance business operating in CEE and SEE. Active operations in 12 markets in Europe.

Euro-Finance - financial-investment activity

Investment intermediary and asset management operations. Market turnover leader on the Bulgarian Stock Exchange, Member of Deutsche Börse Group.



KEY FINANCIAL INFORMATION

Eurohold Bulgaria reports strong results of its energy business

Eurohold Group realized for the first quarter of 2024 a significant increase in its operating profitability and reported a gross profit growth of 83% and an EBITDA growth of 108%.

Group results highlights

	31.03.2024	31.03.2023*
Revenues	BGN 697 million ▼ 18%	BGN 848 million
Gross profit	BGN 143 million ▲ 83%	BGN 78 million
EBITDA (earnings before interest, depreciation and taxes)	BGN 108 million ▲ 211%	BGN 34 million
Net result from continuing operations	BGN 45 million ▲ 265%	BGN (27) million
	31.03.2024	2023
Financial assets	BGN 466 million ▲ 11%	BGN 420 million
Cash and cash equivalents	BGN 297 million ▲ 31%	BGN 227 million
Total Assets	BGN 2.54 billion ▲ 3%	BGN 2.48 billion
Equity	BGN 171 million ▲ 37%	BGN 125 million
Liabilities	BGN 2.37 billion ▼ 1%	BGN 2.35 billion

^{*}Recalculated data as of 31.03.2023. in accordance with IFRS 17 - Insurance contracts.



SIGNIFICANT EVENTS

SUMMARY OF MAJOR EVENTS FOR EUROHOLD GROUP DURING THE PERIOD FROM 01 JANUARY 2024 UNTIL THE DATE OF THIS REPORT

(the Important events for Eurohold Group are presented in chronological order)

Important events for the Group during the reporting period

January

✓ In January 2024, Eurohold Bulgaria was awarded at an event organized by the Bulgarian Stock Exchange. Eurohold was ranked second among the most liquid companies on the Bulgarian Stock Exchange (BSE) for 2023. Eurohold's shares are traded on the Standard segment, which is the largest on the BSE in terms of the number of listed companies.

March

- ✓ On 18 March 2024, Eurohold Bulgaria AD made an additional capital contribution to the subsidiary Eastern European Electric Company II B.V. with 940 000 euros. The amount was paid to EEEC II B.V. in two tranches EUR 600 000 on March 14, 2024 and EUR 340 000 on March 15, 2024.
- ✓ On 29 March 2024, IC Euroins AD (Euroins Bulgaria), part of the insurance group of Eurohold Euroins Insurance Group AD (EIG), applied for registration in the Commercial Register of its capital increase by BGN 20 million. The capital increase is through the issue of 5 000 000 new shares with an issue value of BGN 4 each, of the same type and class as the existing issue of shares of the company, with a nominal value of BGN 1. The amount of the capital increased from BGN 410 971 200 to BGN 44 721 200, with the shareholding of Euroins Insurance Group AD in the capital of IC Euroins being 98.88%.
- ✓ On 29 March 2024, at a meeting of the Company's management board, a decision was made to convene an extraordinary general meeting of shareholders regarding the adoption of a decision to issue warrants in the amount of up to 260 500 000 (two hundred and sixty million and five hundred thousand) non-available, registered, freely transferable warrants under the conditions of a public offering in accordance with the Law on the Public Offering of Securities (POSA).
 - Important events for the Group after the reporting period

May

- ✓ On 22 May 2024, Eurohold Bulgaria AD (Eurohold) and Euroins Insurance Group AD (EIG) officially filed an international arbitration case against the Government of Romania at the International Center for Settlement of Investment Disputes (ICSID) in Washington. The claim is worth more than 500 million euros.
- On 30 May 2024, at an extraordinary general meeting of shareholders of Eurohold Bulgaria AD, a decision was made to issue warrants in the amount of up to 260 500 000 (two hundred and sixty million and five hundred thousand) number of non-available, registered, freely transferable warrants under the terms of a public offering by the company the order of the Law on the Public Offering of Securities, with an issue value of BGN 0.50 (fifty cents) each, which entitle the holders of warrants to exercise within a 10-year period their right to subscribe for the corresponding number of shares (of the same type and class as the existing issue of shares of the company absent, registered, non-privileged, with the right to 1 (one) vote in the general meeting of the company's shareholders, with the right to a dividend and the right to a liquidation share) the underlying asset of the warrants at an issue value of 2.00 (two) BGN per share at a warrant/share conversion ratio of 1:1, which Eurohold Bulgaria AD will issue upon future capital increase/s, provided that the new shares are subscribed by warrant holders. The public offering of the warrant issue will be considered successfully completed only if at least 78 150 000 units of the warrants offered, representing 30% (thirty percent) of the securities offered, are subscribed and fully paid.



June

✓ On 18 June 2024, Eastern European Electric Company B.V. (EEEC) and Eastern European Electric Company II B.V. (EEEC II) successfully refinanced approximately EUR 500 million of existing debt raised for the acquisition of CEZ Group's business in Bulgaria in 2021, its subsequent development and investments in the energy business.

The new financing transaction is to include a EUR 460 million syndicated secured loan and additional debt financing for a further EUR 65 million with a repayment term of 5 years and 3 months. The purpose of the funds raised from the new financing is for the refinancing of the existing syndicated loan of EUR 360 million at the level of EEEC B.V. and liabilities of EUR 125 million at the level of EEEC II B.V. as well as for capital expenditure within the energy subsidiaries in preparation for the liberalisation of the electricity market.

The new financing achieves better terms, including savings on interest costs, until maturity in 2029. It also provides for a smoother debt repayment schedule on relaxed terms, in line with the energy group's operations and taking into account its good performance achieved over the last few years following its acquisition by the Eurohold group. It also removes the need for quarantees from the parent company, Eurohold.

The newly raised financing also includes capital expenditure (CAPEX) financing of EUR 15 million provided by the European Bank for Reconstruction and Development (EBRD) for ERM West EAD, the Group's electricity distribution subsidiary, to upgrade and develop the power distribution network, which will accelerate the Company's investment programme in view of the upcoming liberalisation of the electricity market.

✓ On 19 June 2024, Fitch Ratings confirmed a long-term 'B' rating with a stable outlook for Eurohold Bulgaria AD.

Fitch's rating reflects the reduced risk following the successful refinancing of the obligations of the group's energy subholdings and the good performance of their subsidiaries.

Fitch's rating also reflects the increased profitability and reduced indebtedness of Eurohold's energy companies, as well as their good growth prospects.

July

✓ On 02 July 2024, the International Court of Arbitration at the "Institute of Private International Law" made an award in the arbitration case initiated by IC EIG Re EAD (an associated company of Euroins Insurance Group AD) in connection with a reinsurance contract concluded on 09.02.2023 between IC EIG Re EAD and Euroins Romania - Asigurare Reasigurare S.A. (a subsidiary of Euroins Insurance Group AD - with license revoked).

The decision confirms in full the arbitration claim of EIG Re, as:

- » confirms that the Reinsurance Contract was concluded in accordance with all the requirements of Bulgarian law (the applicable law in respect of the Reinsurance Contract);
- » confirms that the Reinsurance Contract is fully effective and there are no conditions for the partial and/or total nullity of the Reinsurance Contract;
- » confirms that the Reinsurance Contract was validly terminated on 17 March 2023;
- » confirms that, following the legal termination of the Reinsurance Contract, the minimum and deposit premium has been lawfully retained by EIG Re EAD.

The current decision confirms that the actions of the management of EIG Re, Euroins Romania and Euroins Insurance Group are lawful and have been carried out in full compliance with all requirements of applicable Bulgarian law.

✓ On 11 July 2024, Eurohold Bulgaria AD repaid early a loan to JP Morgan SE in the amount of EUR 15 084 thousand.

For more information, visit the "News" section on the website of Eurohold Bulgaria AD www.eurohold.bg.

The Management Board of Eurohold Bulgaria AD is not aware of any other important or significant events for the Eurohold group that occurred during the reporting period or after the date of its completion.



BRIEF PRESENTATION OF EUROHOLD GROUP

A / "EUROHOLD BULGARIA" AD - PARENT COMPANY

Company information

Country of incorporation	Republic of Bulgaria
Registration number	UIC 175187337
Identification number of the legal entity	LEI code 74780000J0W85Y204X80
Legislation	Bulgarian
Headquarters address and correspondence	Bulgaria, Sofia, 1592, Iskar district, 43 Christopher Columbus Blvd
Phone number	+359 2 9651 651; + 359 651 653
Fax	+359 2 9651 652;
Email address (e-mail)	investors@eurohold.bg;
	office@eurohold.bg
Website	www.eurohold.bg

Eurohold Bulgaria AD is has a subject of activity: acquisition, management, evaluation and sale of participations in Bulgarian and foreign companies, acquisition, management and sale of bonds, acquisition, evaluation and sale of patents, assignment of licenses for the use of patents to companies in which the company participates, financing the companies in which the company participates.

The main activity of the holding company is performing financial and investment activities related to the acquisition, sale and management of participations and financing of related companies.

Eurohold Bulgaria AD is a public joint stock company within the meaning of the Public Offering of Securities Act. The shares of the company are registered for trading on the main market of:

- » Bulgarian Stock Exchange AD with stock exchange code EUBG; and
- » Warsaw Stock Exchange (WSE) Poland with stock exchange code EHG.

Eurohold does not carry out activities falling under a special permit regime, for which patents, licenses or other permits from regulatory authorities are required. Such activities dependent on licenses and other permits are carried out by subsidiaries of the Issuer, information about which is available in the overview of the activities of the relevant business groups.

Eurohold Bulgaria AD together with its subsidiary sub-holding companies and their operating companies forms an economic group - **Eurohold Group.**

Eurohold manages and supports the business of its economic group through its strategy, risk, financing of related enterprises, control, communication, legal advice, human resources, information systems and technology and other functions.



B / ECONOMIC GROUP

The organizational structure of Eurohold is structured on three levels:

- ✓ parent company;
- ✓ subsidiaries; and
- operating companies.

Each of the three levels has its specific functions, business activities and goals.

Existing business activities as of 31.03.2024

Subsidiaries are holding structures combining the investments of Eurohold Bulgaria AD in the following sectors:

- » Energy;
- » Insurance; and
- » Financial-investment (Investment intermediary and asset management)

As of 31.03.2024 and as of the date of this report, Eurohold Bulgaria AD has holdings in 24 subsidiaries and 1 associated company

direct participation

- » 4 subsidiaries, including
 - ✓ two sub-holding structures:
 - > energy
 - > insurance
 - ✓ two operating companies:
 - > financial-investment
 - > energy (no activity)

indirect participation

- » 2 specially created companies for energy business development
- » 18 operating companies
 - > 8 energy
 - > 10 insurance companies (9 active and 1 company in Romania with revoked license on 17.03.2023*)
- » 1 associated company ("EIG Re" EAD insurance)

Changes in Eurohold economic group,

- > for the period 1 January 31 March 2024
 - No changes
- > for the period 1 January 31 December 2023
 - The insurance company IC Euroins Georgia AD acquired a subsidiary trading company Shardeni 2017, Georgia (from 29.02.2023);
 - Euroins Insurance Group AD established a subsidiary company in Romania FENIX EM G.I. SERVICES S.R.L., Romania (as of 12.06.2023);
 - At the end of 2023, the Group lost its control within the meaning of IFRS 10 "Consolidated Financial Statements" over EIG Re EAD and transformed its interest in the company from a subsidiary to an associate.

^{*}Euroins Romania Asigurare-Reasigurare S.A. (an insurance company in Romania) - discontinued activity due to revocation of its license and opening of insolvency proceedings. At the date of issue of this interim condensed consolidated management report, the decision to open insolvency proceedings for the Romanian subsidiary has been appealed to a higher court and has not yet been confirmed by a final court decision at this time.



ORGANIZATIONAL STRUCTURE OF THE ECONOMIC GROUP EUROHOLD BULGARIA AS OF 31.03.2024 AND AS OF THE DATE OF THIS REPORT

parent compan	у	Starcom Ho	lding AD					
EUROHOLD group	Eurohold Bulgaria AD (50.08%)							
business Sectors	Energy		Insurance	Finance				
Subsidiaries	Eastern European Electric Company B.V. II., Netherlands – 100%	Electrohold Green, Bulgaria – 100%	Euroins Insurance Group AD, Bulgaria - 90.10%	Euro-Finance AD - 100%;				
Companies unifying	Eastern European Electric Company B.V. III., Netherlands – 100%							
energy business	Eastern European Electric Company B.V, Netherlands – 100%							
Operating	Electrodistribution Grid West AD (EDG West AD), Bulgaria –	_	IC Euroins AD, Bulgaria – 98.88%					
Companies	100%	1	Euroins Osiguruvanje AD, North Macedonia - 93.36%					
	Electrohold ICT EAD, Bulgaria - 100%	J	IC Euroins Life EAD, Bulgaria – 100%					
	Electrohold Sales AD, Bulgaria – 100%		Private joint-stock company IC Euroins, Ukraine: – 99.99%					
	Electrohold Bulgaria EOOD, Bulgaria – 100%	1	Private joint-stock company IC Euroins, Ukraine: - 92.73% direct - 5.74% indirect (via Private joint-stock company European Tourist Insurance,					
	Electrohold IPS EOOD, Bulgaria – 100%	J	Ukraine) ECLAIM Sole Proprietorship for					
	Electrohold Trade EAD, Bulgaria – 100%		services under the arrangement of claims P.K., Greece – 100%					
	Free Energy Project Oreshets		IC Euroins Georgia AD, Georgia - 50.04%					
	EAD, Bulgaria – 100%		Shardeni 2017, Georgia - 100% (from 29.02.2023)					
	BARA GRUP EOOD, Bulgaria – 100%		PHOENIX MGA SERVICES S.R.L., Romania (from 12.06.2023) - 100%					
			Euroins Romania Asigurare- Reasigurare S.A., Romania – 98.57% (in bankruptcy 09.06.2023)					
			EIG Re EAD - associate participation, Bulgaria					



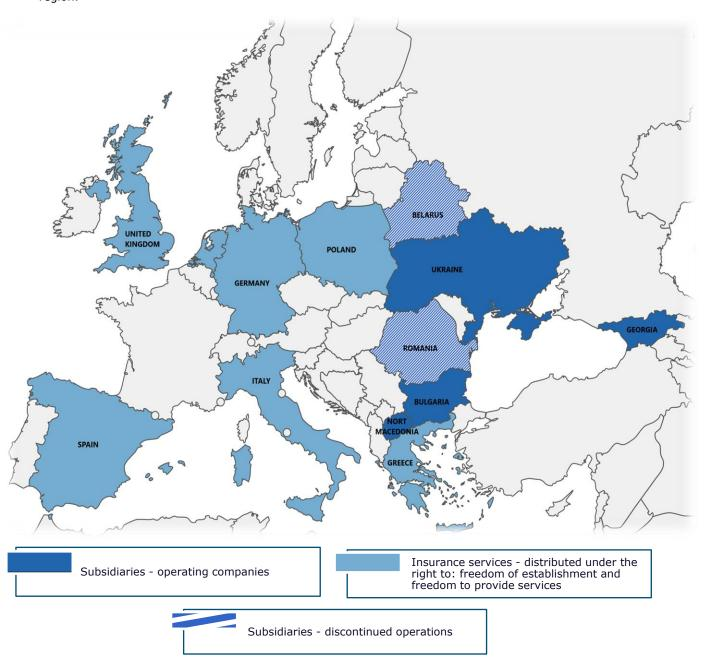
TYPES OF SERVICES AND PRODUCTS OFFERED BY THE EUROHOLD GROUP, REGIONAL REPRESENTATION

Eurohold Bulgaria AD as a holding company does not develop an independent production and/or commercial activity or activity related to the provision of services. The Company's operating income is related to financial operations for the acquisition and management of subsidiary companies.

Through its subsidiaries, Eurohold offers a full range of services and products in the insurance, energy and financial and investment sectors.

Types of services and activities by business sectors and main markets - regional representation

Through its subsidiary companies, Eurohold is positioned in the markets of the Central and South-Eastern Europe region.





ENERGY	
Services and products provided	Country
» Access to and transmission of electrical energy through the power distribution network and connection of new users to the power distribution network	Bulgaria
» Public supply of electrical energy	Bulgaria
» Trade in electrical energy	Bulgaria
» Complex information, communication and technological services	Bulgaria
» Commercial consulting, purchase and sale of equipment and materials	Bulgaria
» Production and trading of energy from renewable sources	Bulgaria

INSURANCE	
Services and products provided	Country
» General insurance	Bulgaria; North Macedonia; Ukraine; Georgia; Romania
» Life insurance	Bulgaria
» Travel insurance	Ukraine
» Claims settlement - motor claims	Greece
» Insurance services distributed under the right to freedom of establishment and freedom to provide services	Italy, Greece (branch), Spain, Poland, Germany, the Netherlands and United Kingdom, and Romania (from the end of September 2023) - IC Euroins AD operates in these markets

FINANCIAL-INVESTMENT ACTIVITY (INVESTMENT INTERMEDIARY AND ASSET MANAGEMENT)							
Se	Services and products provided Country						
»	Investment intermediary	Bulgaria, Germany (as a member of the Frankfurt Stock Exchange – Deutsche Börse Xetra)					
»	Investment banking	Bulgaria					
»	Asset management	Bulgaria					

In terms of regional representation, Bulgaria has the largest share and covers all types of services/products offered by operating companies from all business segments in which the group operates.



Credit ratings awarded

FitchRatings

EuroHold

Issuer Default Rating "B" Outlook: stable

BCRA

ISIN: BG2100013205;

ISIN: BG2100002224

EuroHold

Long-term: BBB-Outlook: stable Short-term: A-3

bonds issues

Long-term: BBB-Outlook: stable Short-term: A-3

FitchRatings |

Euroins Bulgaria

Insurer Financial Strength Rating "B+", Outlook: stable

BCRA

Euroins Bulgaria

Long-term: BBB-Outlook: stable

More detailed information about the awarded credit ratings of Eurohold Bulgaria AD and its subsidiaries can be found on the websites of the respective rating agencies, namely: www.fitchratings.com and www.bcra.eu.



REVIEW OF THE GROUP FINANCIAL RESULTS 31.03.2024

This section presents the results of the Eurohold group's activity by main key indicators for the first quarter of 2024 compared to the corresponding comparative period.

The data are based on the interim condensed consolidated financial statements of Eurohold Bulgaria AD as of 31.03.2024 prepared in accordance with the applicable International Financial Reporting Standards (IFRS) adopted by the EU.

SUMMARY

Eurohold Group reports first quarter 2024 operating profit growth in operating result performance

- ♥ Gross profit an increase of 82.6%
- EBITDA an increase of 210.6%
- Net profit from continuing operations an increase of 265%
- ! Highlights of influences on group results

Events that occurred in 2023 affecting the presentation in this report of the financial data and results of operations for the comparable period of 2023.

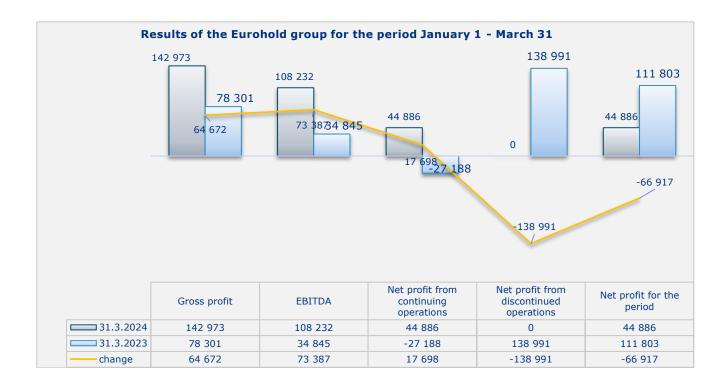
From 1 January 2023, the Group applies for the first time the accounting standard IFRS 17 "Insurance contracts". In view of the changes arising from IFRS 17 'Insurance contracts', the Group is changing the current format of the income statement and other comprehensive income, aiming to present fairly and accurately the results of operations for the Group.

In order to make the information comparable, the financial data for the previous reporting period (31.03.2023) presented in the Interim condensed consolidated statement of profit or loss and other comprehensive income for the first quarter of 2024 have been restated.

The specific financial results of our operations are set out in the following analysis.



CONSOLIDATED FINANCIAL RESULT



CONSOLIDATED RESULTS BY BUSINESS ACTIVITIES

In the new presentation of the group results, the revenues on a consolidated basis are formed by the operating activities of the subsidiaries.

The total group revenues for the first quarter of 2024 are in the amount of BGN 696.6 million, marking a decrease of 17.9% compared to the realized consolidated revenues for the comparable period of 2023, when they were in the amount of BGN 848.4 million.

The operating expenses of the group directly reflect the changes in the volume of business of the companies reported in the consolidated report of Eurohold.

The reported operating expenses in the amount of BGN 553.6 million mark a decrease of 28.1% (BGN 216.5 million) compared to the expenses for the previous period.

As a result of improved operating efficiency, the Group's gross profit increased by 82.6% (BGN 64.7 million).

Consolidated results	change	31.03.2024	31.03.2023	
	in %	BGN thousand	BGN thousand	
Revenue				
Revenue from energy business	-21.5%	570 628	726 794	
Insurance revenue, including:	+3.6%	125 644	121 264	
- insurance revenue	+12.2%	117 591	104 780	
 net finance and investment expenses/(income) from insurance business 	-51.2%	8 053	16 484	
Revenue from financial-investment business	-7.9%	327	355	
Total operating income	-17.9%	696 599	848 413	
Expenses				
Expenses of energy business	-22.1%	(444 783)	(571 042)	
Expenses for insurance business	-45.3%	(108 787)	(199 037)	



- insurance expenses	+25.6%	(90 136)	(121 163)
net result from reinsurance contracts held	76.1%	(18 651)	(77 874)
Intermediary expenses	+69.7%	(56)	(33)
Total expenses of main activity	-28.1%	(553 626)	(770 112)
Gross profit	+82.6%	142 973	78 301
Income from dividends - financial-investment business	-50.0%	2	4
Other income from the activity	+47.7% 14 114		9 553
Profit (loss) from financial instruments, net	+529.0%	2 925	465
Administrative expenses	-7.3%	(42 580)	(45 934)
> expenses on materials	+16.2%	(3 248)	(2 795)
> hired services expenses	-13.3%	(12 453)	(14 367)
> employee benefits expenses	-7.7%	(25 926)	(28 078)
> other expenses	+37.3%	(953)	(694)
(Accrued)/recovered impairment loss on financial assets, net	-68.4%	(587)	(1 858)
Other operating expenses	+51.5%	(8 615)	(5 686)
- energy business	-97.9.4%	(119)	(5 686)
- insurance business	n/a	(8 496)	-
EBITDA (Profit before interest, depreciation and taxes)	+210.6%	108 232	34 845
Amortization expense	+5.7%	(28 716)	(27 158)
EBIT (Profit before interest and taxes)	+934.4%	79 516	7 687
Result from financial operations, net	+14.1%	(30 331)	(26 580)
Net foreign exchange difference	365%	175	(66)
EBIT (Profit /(Loss) Before Taxes)	-360.4%	(49 360)	(18 959)
Tax expenses	-45.6%	(4 474)	(8 229)
Net profit/(loss) for the year from continuing operations	265.1%	44 886	(27 188)
Net (loss)/profit for the year from discontinued operations	-100.0%	-	(138 991)
Net (loss)/profit for the year attributable to:	-59.9%	44 886	111 803
> Equity holders of the parent	-57.9%	44 436	105 637
> Non-controlling interests	-93.7%	450	6 166

Revenues from the energy business decreased by 21.5% compared to 31.03.2023.

Revenues from the energy sector decreased by BGN 156.2 million due to lower purchase prices on the Bulgarian Energy Exchange (BEX) in the first quarter of 2024 compared to the same period in 2023. For the first quarter of 2024 the revenues of the energy group amounted to BGN 570.6 million (31.03.2023: BGN 726.8 million).

♥ Total income from insurance activity increased by 3.6% or by BGN 4.3 million due to:

Growth of insurance income (income from insurance activity) of 12.2% or an increase of BGN 12.8 million. For the first quarter of 2024, the Group's insurance income amounted to BGN 117.6 million (31.03.2023: BGN 104.8 million).

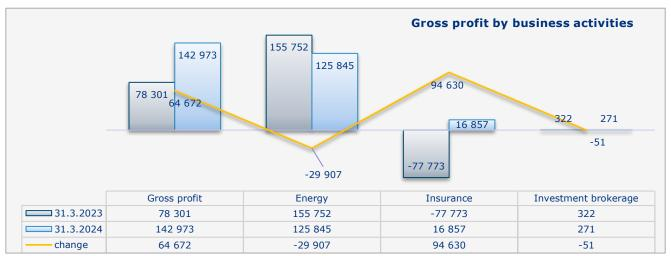
The realized net positive result from financial and investment operations decreased by 51.2% or by BGN 8.4 million. For the first quarter of 2024, net financial and investment expenses/(income) from insurance amounted to BGN 8.1 million (31.03.2023: BGN 16.5 million).

Income from intermediary activity decreased by 7.9% or BGN 28 thousand.

The decrease in revenue is the result of fewer accepted and executed purchase orders for financial instruments as a result of the overall negative market trend and reduced consumer activity. For the first quarter of 2024, the revenues of the investment intermediary Euro-Finance AD amounted to BGN 327 thousand (31.03.2023: BGN 355 thousand).



♥ Gross profit by business activities



Administrative costs

Administrative costs	Energy		Insur	Insurance Financial-investment Parent activity		Insurance				ompany
(BGN thousand)	31.03.2024	31.03.2023	31.03.2024	31.03.2023	31.03.2024	31.03.2023	31.03.2024	31.03.2023		
Expenses on materials	3 224	2 770	6	9	15	11	3	5		
Hired services expenses	10 766	12 077	756	321	181	121	750	848		
Employee benefits expenses	24 353	27 295	1 002	267	307	286	264	230		
Other expenses	809	431	6	123	78	69	60	71		
Total administrative costs	39 152	42 573	1 770	720	581	487	1 077	1 154		

Financial operations

Result of financial operations	Ene	ergy	Insu	rance	Financial-i acti	nvestment vity	Parent o	company
(BGN thousand)	31.03.2024	31.03.2023	31.03.2024	31.03.2023	31.03.2024	31.03.2023	31.03.2024	31.03.2023
Interest costs	22 670	19 383	868	1 348	35	40	4 734	5 965
Interest costs on right of use assets	160	115	4	30	10	11	10	12
Other finance costs	153	232	2 530	194	-	-	18	58
Total finance costs	22 983	19 730	3 402	1 572	45	51	4 762	6 035
Interest income	686	665	-	-	175	143	-	-
Total finance income	686	665	-	-	175	143	-	-
Result of financial operations	23 669	20 395	3 402	1 572	220	194	4 762	6 035

b Depreciation and tax expenses

Expenses of business activities	Energy		Insurance		Insurance		Insurance		Financial-i acti	nvestment vity	Parent c	company
(BGN thousand)	31.03.2024	31.03.2023	31.03.2024	31.03.2023	31.03.2024	31.03.2023	31.03.2024	31.03.2023				
Depreciation expense	26 997	25 601	1 597	1 432	71	69	51	56				
incl. right of use assets	1 619	1 262	1 262	723	57	55	44	44				
Result for taxes	4 306	8108	168	121	-	-	-	-				



RESULTS BY TYPE OF ACTIVITIES BASED ON NON-CONSOLIDATED DATA (BEFORE ELIMINATIONS)

The following tables present information on realized revenues and results of business activities before eliminations for the first quarter of 2024 compared to the comparable period of 2023.

Operating revenues from business activities									
Business activities	change %	31.03.2024 BGN thousand	31.03.2023* BGN thousand						
Energy	-21.5%	570 647	726 811						
Insurance, incl.	+3.4%	127 936	123 740						
insurance revenue	+12.0%	119 673	106 851						
Financial-investment activity	-6.4%	470	502						
Revenue from operating activities	-17.9%	699 053	851 053						
Intragroup eliminations	-7.0%	-2 454	-2 640						
Consolidated operating revenues from business activities	-17.9%	696 599	848 413						

Gross profit by business activities									
Business activities	change %	31.03.2024 BGN thousand	31.03.2023* BGN thousand						
Energy	-19.2%	125 864	155 769						
Insurance	+125.2%	19 149	-75 980						
Financial-investment activity	-11.7%	414	469						
Gross profit	+81.2%	145 427	80 258						
Intragroup eliminations	+25.4%	-2 454	-1 957						
Consolidated gross profit from operating activities	+82.6%	142 973	78 301						

Earnings before interest, depreciation and taxes (EBITDA)								
Business activities	change	31.03.2024	31.03.2023*					
	%	BGN thousand	BGN thousand					
Energy	-8.3%	100 638	109 787					
Insurance	+111.9%	8 756	-73 713					
Financial-investment activity	-106.6%	-33	501					
EBITDA from subsidiaries	+199.0%	109 361	36 575					
Parent company	+35.6%	-885	-1 374					
EBITDA before eliminations	+208.2%	108 476	35 201					
Intragroup eliminations	-31.5%	-244	-356					
Consolidated earnings before interest, depreciation and taxes (EBITDA)	+210.6%	108 232	34 845					



Financial result								
Business activities	change	31.03.2024	31.03.2023*					
	%	BGN thousand	BGN thousand					
Energy	-21.2%	51 311	65 121					
Insurance	104.8%	3 714	-77 226					
Financial and investment activity	-87.2%	76	592					
Financial result of subsidiaries	<i>578.6</i> %	55 101	-11 513					
The parent company	+24.4%	-5 741	-7 593					
Financial result before eliminations	+358.3%	49 360	-19 106					
Intragroup eliminations	-100%	-	147					
Financial result from continuing operations	+360.4%	49 360	-18 959					
Tax expenses	-45.6%	-4 474	-8 229					
Net (loss)/gain from discontinued operations	-100%	-	138 991					
Consolidated net result for the period	-59.9%	44 886	111 803					

^{*}recalculated comparative information as of 31.03.2023 in accordance with IFRS 17 - Insurance contracts.

Consolidated assets and	liabilities by business ac	tivities	
Business activities	change	31.03.2024	31.12.2023
	%	BGN thousand	BGN thousand
Assets			
Energy	+1.1%	2 232 254	2 207 076
Insurance	+5.5%	833 326	789 961
Financial-investment activity	-4.5%	27 986	29 314
Parent company	+0.1%	632 294	631 830
Total Assets before eliminations	1.9%	3 725 860	3 658 181
Intragroup eliminations	0.0%	-1 182 696	-1 183 160
Consolidated Assets	+2.8%	2 543 164	2 475 021
Liabilities			
Energy	-1.9%	1 320 292	1 346 244
Insurance	+6.1%	677 185	638 154
Financial-investment activity	-21.3%	5 199	6 603
Parent company	+1.5%	419 328	413 123
Total Liabilities before eliminations	+0.7%	2 422 004	2 404 124
Intragroup eliminations	-7.4%	-50 161	-54 193
Consolidated Liabilities	+0.9%	2 371 843	2 349 931



FINANCIAL POSITION

ASSETS

By the end of the first quarter of 2024, the consolidated assets of the Eurohold group increase by BGN 68.1 million, amounting to BGN 2.543 billion compared to BGN 2.475 billion as of 31.03.2023.

Consolidated Assets	change	31.03.2024	31.12.2023 BGN thousand	
	in %	BGN thousand		
ASSETS				
Cash and cash equivalents	+31.0%	296 990	226 779	
- energy business	+32.93%	270 793	203 707	
- insurance business	+25.7%	23 332	18 567	
financial-investment activity	-37.1%	2 776	4 412	
- parent company	-4.3%	89	93	
Term deposits in banks – insurance business	-1.17%	30 147	30 505	
Assets under insurance contracts purchased	+2.2%	205 439	200 970	
Assets under reinsurance contracts held	-	9 273	9 273	
Assets under insurance contracts	+31.5%	326	248	
Trade and other receivables	-15.9%	387 923	461 404	
> Non-current receivables	-1.9%	6 859	6 992	
> Current receivable	-15.15%	324 501	382 459	
> Other current receivables	-21.4%	56 563	71 953	
Financial actives	+11.0%	465 901	419 676	
Inventory	+13.6%	27 241	23 975	
- energy business	+2.3%	27 028	23 790	
- insurance business	+15.1%	213	185	
Property, plant and equipment	+2.3%	889 495	869 827	
- energy business	+2.3%	870 283	850 623	
- insurance business	-0.1%	17 195	17 211	
- financial-investment activity	+7.9%	1 020	945	
- parent company	-4.9%	997	1 048	
Intangible assets	-2.6%	91 472	93 913	
- energy business	-2.7%	88 150	90 622	
- insurance business	+0.3%	3 178	3 169	
- financial-investment activity	+15.2%	144	125	
Investment accounted for using the equity method - insurance business	+4.13%	13 180	12 657	
Reputation	-	116 883	116 883	
Deferred Tax Assets	-0.2%	8 894	8 908	
Total Assets	+2.8%	2 543 164	2 475 021	



Receivables by sector

Receivables	Ene	nergy Insurance Financial-investment activity		Incurance Parent company		company		
BGN thousand	31.03.2024	31.03.2023	31.03.2024	31.03.2023	31.03.2024	31.03.2023	31.03.2024	31.03.2023
Non-current trade receivables	-	-	6 830	6 964	29	28	-	-
Current trade receivables	457 978	532 661	46 938	43 828	1	147	939	1 076
Receivables from customers and suppliers	274 675	330 930	15 062	11 398	1	-	1 317	1 474
Impairment	(69 369)	(68 294)	-	-	-	-	(513)	(516)
Advances paid	100 385	98 839	2 943	8 628	-	-	-	-
Other receivables	35 338	47 330	28 355	23 415	-	147	5	5
Impairment	(12 117)	(12 178)	(5 059)	(4 672)	-	-	-	-
Prepaid expenses	5 535	5 701	471	355	-	-	113	113
Court and awarded receivables	41 985	41 932	-	-	-	-	-	-
Impairment	(38 247)	(38 156)	-	-	-	-	-	-
Tax receivables	60	7 929	107	32	-	-	17	-
Total after impairment	457 978	532 661	46 938	50 792	30	175	939	1 076

♥ Financial assets

Financial assets	Ene	Energy		Insurance		Financial-investment activity		ompany
BGN thousand	31.03.2024	31.03.2023	31.03.2024	31.03.2023	31.03.2024	31.03.2023	31.03.2024	31.03.2023
Government bonds ¹	-	-	20 386	25 046	964	956	-	-
Corporate bonds ¹	45 861	36 464	108 927	70 389	1 670	1 347	7	7
Capital investments ¹	8 396	8 114	215 284	215 271	8 632	7 199	9	9
Impairment	-	-	-	-	-	-	(9)	(9)
Other financial assets ²	45 575	44 671	1 385	1 639	9 010	8 798	-	-
Impairment	-	-	(119)	(115)	(77)	(110)	-	-
Total	99 832	89 249	345 863	312 230	20 199	18 190	7	7

¹ reported at fair value through profit or loss

♦ Investment accounted for using the equity method (Investments in associates)

The insurance business investment represents an associate interest in EIG Re EAD. The registered capital amounts to BGN 12 500 thousand. The company is licensed to carry out insurance activities in the field of general insurance by the National Insurance Council with the Permit No. 100/20.11.2000 and is a member of the Association of Bulgarian Insurers and the National Bureau of Bulgarian Motor Insurers.

At the end of 2023, the Group transferred its control within the meaning of IFRS 10 "Consolidated Financial Statements" over EIG Re EAD to third parties and transformed its interest in the company from a subsidiary to an associate.

² reported at amortised cost



For more information on the result of the transformation, see: Note 29.1 of the Interim Condensed Consolidated Financial Statements for the first quarter of 2024.

⋄ Off-balance sheet assets

Eurohold Bulgaria AD, including its subsidiaries, do not have assets that are reported off-balance sheet.

EQUITY AND LIABILITIES

Consolidated Equity and Liabilities	change	31.03.2024	31.12.2023	
	in %	BGN thousand	BGN thousand	
EQUITY				
Share capital	-	260 500	260 500	
Repurchased own shares	-	-77	-77	
Premium reserves when issuing securities	-	144 030	144 030	
General reserves	-	7 641	7 641	
Revaluation and other reserves	+56.9%	1 327	846	
Accumulated loss	-20.1%	(307 481)	(384 999)	
Current (loss)/profit	-42.5%	44 436	77 242	
Equity belonging to the owners of the Parent Company	+43.0%	150 376	105 183	
Non-controlling interest	+5.2%	20 945	19 907	
Total Equity	+37.0%	171 321	125 090	
SUBORDINATED DEBT INSTRUMENTS	+36.2%	75 270	55 265	
- Insurance business	+36.4%	74 879	54 879	
- Parent company	+1.30%	391	386	
LIABILITIES	<u> </u>			
Loans from banks and non-bank financial institutions	+0.83%	1 042 586	1 034 043	
- Energy business	+0.92%	991 067	982 054	
Insurance business	+6.8%	269	252	
- Parent company	-0.9%	51 250	51 737	
Obligations under bond loans – Parent company	+2.3%	222 597	217 588	
Trade and other liabilities	-3.7%	550 084	571 433	
Non-current trade and other liabilities	+4.8%	139 343	132 928	
Current trade liabilities	-19.6%	154 815	192 461	
- Current other liabilities	+2.0%	225 463	221 010	
- Leasing liabilities	+21.7%	30 463	25 034	
Liabilities under insurance contracts issued	+2.1%	447 318	438 113	
Liabilities under reinsurance contracts purchased	+9.3%	16 845	15 408	
Deferred tax liabilities	-5.2%	17 143	18 081	
Total liabilities	+0.1%	2 296 573	2 294 666	
Total liabilities and subordinated debt instruments	+0.9%	2 371 843	2 349 931	
TOTAL EQUITY AND LIABILITIES	+2.8%	2 543 164	2 475 021	



♥ Equity

The total consolidated equity of Eurohold Bulgaria is in the amount of BGN 171.3 million, showing an increase of 37% compared to December 31, 2023. In this amount, the equity belonging to the owners of the parent company is in the amount of BGN 150.4 million. (+43%), while the equity belonging to the non-controlling interest amounts to BGN 20.9 million (+5%).

For comparison, at the end of 2023, the equity belonging to the owners of the parent company amounted to BGN 105.2 million, and the equity belonging to the non-controlling interest amounted to BGN 19.9 million, or total equity BGN 125.1 million

The share capital of Eurohold as of 31.03.2024 did not change and amounted to BGN 260.5 million.

Shares repurchased

As of 31.03.2024, 77,227 pcs. shares with voting rights of Eurohold Bulgaria AD are held by companies in the Eurohold Group (as of 31.12.2022 – 77,227 shares with voting rights).

Subordinated debt instruments

In support of equity, the Group holds subordinated debt instruments of BGN 75.3 million owned by companies from the insurance business and the parent company.

During the reporting period, the total amount of subordinated debt instruments increased by a total of BGN 20 million in connection with the conclusion of two new subordinated debt agreements by the insurance business each in the amount of BGN 10 million, with an annual interest rate of 5% and a repayment term of not earlier than 5 years.

Subordinated debt instruments in the form of a loan received:

- » Insurance business BGN 74.9 million (31.12.2023: BGN 54.9 million)
- Parent company BGN 391 thousand (31.12.2023: BGN 386 thousand)

For more information on the parameters of the subordinated debt instruments entered into - see Appendix 31, 31.1 and 31.2 to the interim condensed consolidated financial statements for the first quarter of 2024.

७ Liabilities

The consolidated liabilities (excluding subordinated debts) of Eurohold Group amounted to BGN 2.29 billion, with an increase of BGN 1.9 million compared to the corresponding period.

The majority of the liabilities represent loan commitments to banks and non-banks financial institutions and bonded loans. The total amount of liabilities on borrowed funds amounted to BGN 1.27 billion compared to BGN 1.25 billion as at 31 December 2023.

	31.03.2024	Change	31.12.2023
Obligations for loans from banks and non-bank institutions, and bond issues:	thousand BGN	%	thousand BGN
To book and you book financial institutions including	1 042 596	. 0. 00/	1 024 042
To banks and non-bank financial institutions, including:	1 042 586	+0.8%	1 034 043
- non-current liabilities	808 150	+ <i>0.7</i> %	802 157
- current liabilities	234 436	1.1%	231 886
On bond loans, including:	222 597	1.7%	218 912
- non-current liabilities	217 367	-0.1%	217 588
- current liabilities	5 230	295%	1 324
Total debt obligations, including:	1 265 183	+1.0%	1 252 955
- total non-current liabilities	1 025 517	+0.6%	1 019 745
- total current liabilities	239 666	+2.8%	233 210



Obligations for loans from banks and non-banking institutions, and bond issues by business sector:	31.03.2024 thousand BGN	Change %	31.12.2023 thousand BGN
To banks and non-bank financial institutions, including:	1 042 586	+0.8%	1 034 043
- Energy, including:	991 067	+0.9%	982 054
> non-current liabilities of them:	790 417	+1.2%	780 886
on loans from banks	547 603	+0.3%	546 181
 on loans from non-bank financial institutions 	242 814	+3.5%	234 705
> current liabilities	200 650	-0.3%	201 168
- Insurance - current liabilities on loans from banks	269	+6.7%	252
- Parent company	51 250	-0.9%	51 737
> non-current liabilities - on loans from banks	17 733	-16.6%	21 271
> current liabilities - on loans from banks	33 517	+10.0%	30 466
On bond loans, including:	222 597	+1.7%	218 912
- Parent company, including:	222 597	+1.7%	218 912
> non-current liabilities (principal)	217 367	-0.1%	217 588
> current liabilities (accrued interest)	5 230	295%	1 324

Bond loans

The Parent Company has issued 4 bond issues, of which:

- 2 bond issues issued under an approved EMTN programme admitted to trading on the Irish Stock Exchange, respectively:
 - > issue with ISIN: XS1731768302 in the amount of €70 million, fixed interest rate 6.5% and maturity June 2026
 - > issue with ISIN: XS1542984288 of EUR 10 million, fixed interest rate 8.0% and maturity December 2026
- » 2 issues of corporate bonds listed on the Bulgarian Stock Exchange, respectively:
 - > issue with ISIN: BG2100013205 in the amount of EUR 30 million, fixed interest rate 3.25% and maturity November 2027
 - > issue with ISIN: BG2100002224 in the amount of EUR 40 million, fixed interest rate 3.25% and maturity March 2029

For more information on the parameters of the bank and bond loan commitments - see Appendix 32, 32.1, 32.2, 29.3, 32.3, 33, and 33.1 to the interim condensed consolidated financial statements for the first quarter of 2024.

Legal cases

As of 31.03.2024 Eurohold Bulgaria AD has no material legal cases pending.

In May 2024, Eurohold Bulgaria AD and Euroins Insurance Group AD formally filed an international arbitration case against the Government of Romania with the International Centre for Settlement of Investment Disputes (ICSID) in Washington. The claim is worth more than EUR 500 million.

As at 31 March 2024, there are no material legal cases against the Group that are outside the ordinary course of business of the relevant Group companies.

Sureties and Guarantees

The Eurohold Group is a co-debtor/guarantor for loans obtained from banks/financial institutions and for issued bank guarantees. Guarantees and sureties have also been arranged in favour of the Group



1 / The Group is a co-borrower/guarantor on borrowings from bank/financial institutions as follows:

Business line	Amount in EUR'000 at	Amount in BGN'000 at	Amount in EUR'000 at	Amount in BGN'000 at	MAT	URITY of ex	oposure to 3	1.03.2024	(EUR'000))
business line	31.03.2024	31.03.2024	31.12.2023	31.12.2023	2024	2025	2026	2027	2028	after 2028
End parent company										
Bank loans for investment purposes	5 000	9 779	5 000	9 779	5 000	-	-	-	-	-
Bank loans for investment purposes	4 200	8 214	4 200	8 214	-	-	-	4 200	-	-
Group of leasing companies										
To finance leasing activities - related entities until 30.06.2022	18 393	35 974	18 519	36 220	6 987	5 525	3 596	1 625	613	47
Group of automotive companies										
Working capital loans - Related parties until 30.06.2022	5 307	10 380	5 167	10 106	2 716	557	557	557	557	363
	32 900	64 347	32 886	64 319	14 703	6 082	4 153	6 382	1 170	410

2 / The Group is a guarantor of bank guarantees issued as follows:

Company from:	Amount in EUR'000 at 31.3.2024	Amount in BGN'000 at 31.3.2024	Amount in EUR'000 at 31.12.2023	Amount in BGN'000 at 31.12.2023	MATURITY of exposure (EUR'000)
Automotive Subholding - (related party until 30.6.2022)	2 050	4 009	2 050	4 009	2026
Automotive Subholding - (related party until 30.6.2022)	1 662	3 251	1 662	3 251	2024
TOTAL:	3 712	7 260	3 712	7 260	

- 3 / In connection with the participation of IC Euroins AD through its branch in the Republic of Greece in the so-called Amicable Settlement Agreement between insurers offering compulsory third-party liability insurance in the territory of the Republic of Greece, a bank guarantee has been established in favour of the Greek Association of Insurers. As at 31 March 2024, the bank guarantee amounted to 243 thousand euro (31 December 2023: 243 thousand euro) and the funds were blocked in a deposit account of the branch.
- 4 / Insurers offering compulsory third-party liability insurance shall provide a bank guarantee in accordance with the Statutes of the National Bureau of Bulgarian Motor Insurers (NBBMI). As at 31 March 2024 and 31 December 2023. IC Euroins AD, a subsidiary, provides a bank guarantee in the amount of EUR 600 thousand in favour of NBBMI, and the funds securing the bank guarantee are blocked in the company's current account.
- **5** / The subsidiary ERM West EAD has established a bank guarantee as of 31.3.2024 in favour of the Sofia Municipality in the amount of BGN 99 thousand for the rehabilitation of the sidewalks during investment activities (31.12.2023 BGN 68 thousand).
- **6** / As of 31 March 2024, on the order of Elektrohold Bulgaria EOOD, two bank guarantees have been issued for a total amount of BGN 87 thousand (31.12.2023 BGN 87 thousand). The Group acts as guarantor, with funds restricted in favour of a commercial bank in the amount of BGN 19 558 thousand.
- 7 / In 2023, the Group assumed a joint and several liability under a loan agreement of an unrelated third party dated 27.09.2017 in the amount of EUR 6 200 thousand. According to the contract, the borrower and the lender can terminate the contract with 3 months' notice from the end of the month of application.



CASH FLOWS

Consolidated cash flows		31.03.2024	31.12.2023
Net cash flows from operating activities	BGN thousand	127 622	273 036
Net cash flows from investing activities	BGN thousand	(64 641)	(114 713)
Net cash flows from financing activities	BGN thousand	7 230	(10 800)
Net increase/(decrease) in cash and cash equivalents	BGN thousand	70 211	147 523
Cash and cash equivalents at the beginning of the year	BGN thousand	226 779	214 012
Cash and cash equivalents at the end of the period	BGN thousand	296 990	361 535

During the periods under review, the Group companies generated sufficient and positive cash flow to carry on their normal operating activities.



OVERVIEW OF KEY RESULTS BY BUSINESS LINES

RESULTS BY BUSINESS ACTIVITIES

EUROINS INSURANCE GROUP AD - INSURANCE

Key figures:

- Premium income BGN 120 million (relatively unchanged from Q1 2023*)
- Result before taxes BGN 3.7 million
- SCR coverage from eligible own funds is 127%

As of the first quarter of 2024, Euroins Insurance Group (EIG) generated consolidated revenues from insurance business of BGN 120 million compared to BGN 107 million for the comparable period of 2023.

For the first quarter of 2024, underwriting income, is maintained within the Group's continuing operations and remains unchanged materially from the first quarter of 2023.

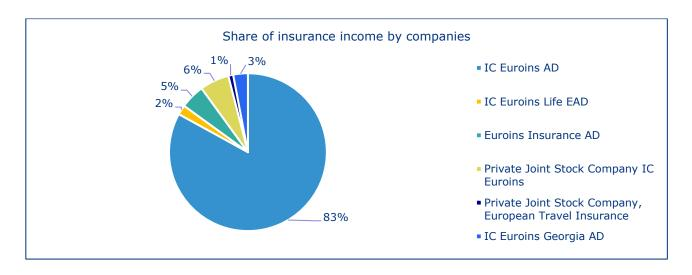
EIG reported a consolidated profit after tax of BGN 3.5 million for the 2024 reporting period, compared to a result of BG 62 million for the first quarter of 2023. The net result from insurance and reinsurance activities for the current period of 2024 shows a stable margin of 8% (7% for the comparative period of 2023 including discontinued operations).

Insurance income by companies:

Company	Insurance income
	January – March 2024 (BGN thousand)
IC Euroins AD, Bulgaria	99 855
IC Euroins Life EAD, Bulgaria	2 626
Euroins Insurance AD, North Macedonia	5 736
Private Joint Stock Company IC Euroins, Ukraine	6 715
Private Joint Stock Company, European Travel Insurance, Ukraine (ETI)	1 554
IC Euroins Georgia AD	3 188
Total Insurance income	119 674

The EIG Group operates in Bulgaria, Greece, North Macedonia, UK, Georgia, Poland, Ukraine, Spain, Italy, Germany and the Netherlands.

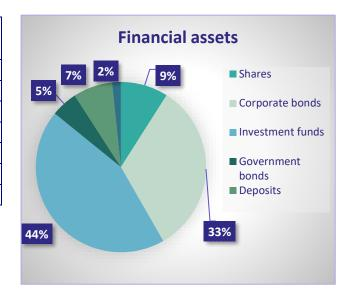




Financial assets

The Group's financial assets support the risk appetite and the timing structure of insurance contract liabilities. The principal investments are in investment funds and bonds which provide sufficient liquidity and provide cover for the Group's expected claims development and outflows (taking into account the relatively short-term insurance contracts associated with the Group's motor business).

Financial assets	Value 31.03.2024 (BGN thousand)	share %
Shares	36 509	9%
Corporate bonds	132 412	28%
Investment funds	178 775	50%
Government bonds	20 386	7%
Deposits	30 147	7%
Other	6 792	0%
Total	405 021	100%



New accounting standards

As of 1 January 2023, Euroins group applies the IFRS 17 accounting standard for the first time. The first-time application leads to significant changes and therefore has a material influence on this Q3 financial report including adjusted comparative information for the previous year.

IFRS 17 introduces a valuation model based on the present value of future cash flows expected to occur when the Group fulfills the contracts, a risk adjustment and a contract service margin

A premium allocation method is a simplified valuation model in IFRS 17 that is applicable to insurance and reinsurance contracts that meet the eligibility criteria:



- » have a term of up to one year or as a result of a test of the liabilities under the contracts under the general model and under the simplified model it is clear that the liabilities estimated under both models are approximately the same and;
- » not to be burdensome.

The Group applies the simplified model to the main part of its insurance portfolio, with the exception of long-term insurance policies from insurance products Guarantees and credits, savings insurance - basic coverage (death and survival), individual risk insurance - basic coverage (death)

On initial recognition of each group of contracts, the carrying amount of the remaining coverage obligation is estimated at the premiums received on initial recognition. The Group has elected to recognize cash flows from insurance acquisitions as expenses when incurred.

In estimating future cash flows, the Group incorporates, in an unbiased manner, all reasonable and factually supported information that is available without undue cost or effort at the reporting date. This information includes both internal and external historical claims data, other expectations, updated to reflect current expectations of future events

Cash flows for the acquisition of insurance and other costs that are incurred in fulfilling contracts include both direct costs and an allocation of fixed and variable overheads.

Significant events for the insurance group

For the period January - March 2024, there have been no significant events in the Euroins Insurance Group that are relevant to:

- » organisational changes in the EIG Group structure;
- » pending legal, administrative or arbitration proceedings concerning liabilities or claims amounting to at least 10 per cent of the equity of the EIG Group;
- » intra-EIG loans, guarantees or commitments.

During the reporting period, two new subordinated debt contracts (subordinated debt instruments) were negotiated and concluded within the insurance group for a total amount of BGN 20 million, each amounting to BGN 10 million, bearing an annual interest rate of 5% and a repayment term of not earlier than 5 years. At the end of the first quarter of 2024, the subordinated debt instruments in the form of a loan received by the EIG Group increased to BGN 74.9 million (31.12.2023: BGN 54.9 million).

Results by companies

amount in BGN thousand	ZD Euroins AD*	ZD Euroins Life EAD	Euroins Insurance AD	PJSC IC Euroins	PJSC European Travel Insurance	IC Euroins Georgia AD
	Bulgaria	Bulgaria	North Macedonia	Ukraine	Ukraine	Georgia
Insurance revenues	99 855	2 626	5 736	6 715	1 554	3 188
Equity	70 642	12 081	16 316	7 358	8 963	6 350
Liabilities, incl. Subordinated liabilities	509 916	7 360	22 783	33 001	3 704	4 703
Assets	580 558	19 441	39 099	40 359	12 667	11 053
Share capital	49 721	8 445	7 573	3 597	1 775	2 737

^{*}The insurance revenues of IC Euroins AD, Bulgaria also include volumes generated in Greece (branch), Poland, Spain, Italy, Germany, the Netherlands and the UK, where the company operates under the right of freedom of establishment and freedom to provide services.



US IC Euroins AD, Bulgaria

The Group's main insurance revenues is generated by Euroins. In the first three months of 2024, Euroins Bulgaria reported total insurance revenues of BGN 100 million, relatively unchanged from the same period in 2023.

A decline in sales was reported in the UK, where the Group's temporary insurance licence to enter the market has expired and the Group is exploring the possibility of establishing a division and applying for a permanent insurance licence. This decline has been offset by an increase in sales mainly Poland and Spain.

U IC Euroins Life EAD, Bulgaria

Euroins Life's insurance revenues for the first quarter of 2024 amounts to BGN 2.6 million and is relatively stable compared to the comparative period of 2023 (BGN 2.5 million).

Euroins Insurance AD, North Macedonia

In the first three months of 2024, the insurance income in Euroins North Macedonia is relatively stable at around BGN 6 million. The company's main lines of business are third party liability and agricultural insurance.

Private Joint Stock Company IC Euroins, Ukraine

In the first quarter of 2024, the Company reported an insurance income of BGN 6.5 million, reporting a growth of 4% compared to the previous period. The majority of the premium income realised in 2023 and the 2024 reporting period is based on sales in the Western part of Ukraine, which is comparatively much less affected by hostilities.

The main business lines in which the company specialises are motor insurance.

Private Joint Stock Company, European Travel Insurance, Ukraine (ETI)

In the first quarter of 2024, the Company reported insurance income of BGN 1.5 million, which represents a continuation of the levels of the comparative period of 2023.

Travel assistance insurance is the core business in the Company's portfolio.

❖ IC Euroins Georgia AD

Insurance Company Euroins Georgia specializes in Accident and Sickness insurance.

Total insurance income in the reporting quarter of 2024 was BGN 3.2 million, with a relatively stable level compared to the comparable period of 2023 (BGN 3.3 million).

Solution Euroins Insurance Group AD

The Company recorded a one-off effect of an increase in administrative costs for the first quarter of 2024 (total amount of BGN 0.9 million) compared to the comparable period of 2023 (total amount of BGN 0.3 million), due to an increase in the cost of external services - legal services related to active legal defence in connection with Euroins Romania.

♦ Other group companies

The other Group companies, including ECLAIM Claims Services Sole Proprietorship P.K. (Greece), Shardeni 2017 (Georgia) and Fenix EM G.I. Services S.R.L. (Romania) do not report significant results outside of intra-group transactions.



EASTERN EUROPEAN ELECTRIC COMPANY II B.V. (EEEC II) - ENERGY

Eastern European Electric Company II B.V. (Eastern European Electric Company II B.V., EEEC), a holding company registered in the Netherlands with a subject of activity - participation, management, control and financing of companies, unites the companies acquired on 27.07.2021 operating on the territory of Bulgaria in the energy segment.

At the end of July 2021. Eastern Europe Electric Company B.V. acquired the assets of CEZ Group in Bulgaria, turning the energy group of Eurohold (now the Electrohold Group) into one of the largest independent private energy groups in the country.

As of 31.03.2024, the Electrohold Group consists of eight operating companies operating in the areas of distribution, supply, electricity trading and intercompany management, information technology services, and three specially created companies with the purpose of pooling Eurohold's energy investments.

Key indicators:

- » Revenue BGN 569 million (31.12.2023: BGN 722.3 million)
- » EBITDA BGN 98 million (31.12.2023: BGN 110 million)
- » Net profit BGN 55 million (31.12.2023: BGN 66 million)

Financial results of the operating companies in the EEEC Group

Analysis of the material revenues and expenses

» Revenues

Revenues from energy activity	31.03.2024 BGN thousand	31.03.2023 BGN thousand
Customers on the open market	245 545	389 637
Household consumers	278 819	255 310
Business users	31 798	66 228
Revenues from customer connection fees	4 518	4 077
Late payment penalties	-	990
Revenues from services for the survey, repair and maintenance of the electricity distribution network, and commercial metering facilities	1 600	2 626
Revenues from information, communication, technology (ICT) and other services	93	194
Revenue from the Electricity System Security Fund	243	84
Other revenue	8 031	7 665
Total revenue from energy activities	570 647	726 811

» Expenses

	31.03.2024	31.032023
Energy activity expenses	Energy activity expenses BGN thousand	
Expenses for purchased electricity	(403 328)	(490 594)
Technology expenses for electricity transmission	(36 593)	(64 970)
Balancing energy	(4 101)	(14 978)
Transmission and access service expenses	(740)	(478)
Other expenses	(21)	(22)
Total energy activity expenses	(444 783)	(571 042)



Other operating expenses	31.03.2024 BGN thousand	31.03.2023 BGN thousand
Expenses on materials	(3 224)	(2 770)
Hired services expenses	(12 764)	(14 446)
Employee benefits expenses	(24 353)	(27 295)
Other operating expenses	(7 281)	(431)
Total other energy activity expenses	(33 060)	(44 942)

» Financial income/expenses

Financial income/expenses	31.03.2024	31.03.2023	
i maneiai meome, expenses	BGN thousand	BGN thousand	
Financial income	3 540	954	
Interest income	686	665	
Other financial income	2 854	289	
Financial expenses	(14 896)	(11 417)	
Interest expenses	(14 561)	(10 682)	
Interest expense on right of use assets	(160)	(115)	
Other financial expenses	(175)	(620)	
Financial income/expenses (net)	(11 356)	(10 463)	

Material Assets, Equity and Liabilities

	31.03.2024
Assets	BGN thousand
Property, plant and equipment	870 283
Intangible assets	88150
Inventory	27 028
Current receivables	379 413
Financial assets for sale	54 257
Cash and cash equivalents	270 793

	31.03.2024
Liabilities	BGN thousand
Non-current liabilities for loans received from banking and non-banking institutions	803 141
Current liabilities for loans received from banking and non-banking institutions	204 338
Current trade and other liabilities	190 059



Significant events for the energy group

For the period January to March 2024, there have been no significant events in the EEEC Group that are relevant to:

- » organisational changes in the EEEC Group structure;
- » pending legal, administrative or arbitration proceedings concerning liabilities or claims amounting to at least 10 per cent of the EEEC group's equity;
- » loans, guarantees or commitments granted within the EEEC group.

EURO-FINANCE AD - INVESTMENT INTERMEDIARY AND ASSET MANAGEMENT (financial-investment activity)

Euro-Finance AD holds license No. RG-03-0004/11.07.2008 from the Commission for Financial Supervision to carry out activities as an investment intermediary on the territory of the European Union and the European Economic Area and in third countries.

Euro-Finance is an investment intermediary, a member of the Frankfurt Stock Exchange, giving direct access to Xetra® through the EFOCS trading platform. The company also offers trading of currencies, indices, stocks and precious metals through contracts for difference on the EF MetaTrader 5 platform.

The company also has the highest equity capital of all investment intermediaries, according to the FCS data.

During the reporting period, Euro-Finance AD continues to follow the activities set out in the development program in the direction of developing online service for individual clients, increasing funds under management and participation in projects related to corporate consulting and restructuring.

In the 2023, "Euro-Finance" AD continues to offer its services through three tied agents, entered in the Register of the Financial Supervision Commission as such, as follows:

- » Affiliated agent "Winners Group" EOOD, entered in the Trade Register and the Register of the National Center for Registration at the Registration Agency with EIC: 204522460, with headquarters and management address in the city of Sofia, Vazrazhdane district, "Alexander Stamboliyski" Blvd. No. 84, building "Urban Model", floor 6, entered in the Register of persons who can perform activities as bound agents of the FSC based on Decision No. 19 OA dated 14.01.2021 of the FSC.
- » Affiliated agent "Studio Personal Finances" Ltd., entered in the Commercial Register and the Register of the National Center for Registration at the Registration Agency with EIC: 206297756, with headquarters and management address in the city of Sofia, 3 Dr. Hristo Stambolski Street, fl. 3, entered in the Register of persons who can perform activities as bound agents of the FSC on the basis of Decision No. 496 OA dated 15.07.2021 of the FSC.
- » "BM Credit Group" Ltd., registered in the Trade Register and the Register of the National Register of Trade Unions at the Registration Agency with EIC 205162378, with registered office and management address: Sofia, g.k. "Lozenets", "Viskyar planina" street No. 19, floor 2, entered in the Register of persons who can carry out activities as bound agents of the FSC on the basis of Decision No. 548-TA of 16.05.2023 of the FSC.

Bound agents are persons under Art. 33, para. 1 of ZPFI, which are commercial companies and which, for the purpose of promoting the sales of the services of "Euro-Finance" AD, provide and carry out for remuneration on its behalf and under its full and unconditional responsibility one or more of the following investment services and activities:

- 1. sending invitations to clients to conclude transactions;
- 2. acceptance and transmission of orders from customers;
- 3. offering financial instruments.

Affiliated agents provide the above-mentioned services to the clients or potential clients of "Euro-Finance" AD only in relation to the shares of collective investment schemes of AMUNDI.



Key indicators:

The Company generated net income from core operations for the three months of 2024 in the amount of BGN 731 thousand, generated from:

- » Interest income BGN 130 thousand;
- » Other operating income BGN 601 thousand;

Expenses for the period related to the ongoing servicing of the Company amount to BGN (655) thousand.

Results of activity:

Indicator	31.03.2024 BGN thousand	31.03.2024 BGN thousand
Net profit from financial operations	731	1 149
Net profit before tax	76	592
Total Assets	27 986	29 314
Equity	22 787	22 711
Total liabilities	5 199	6 603

In the first three months of 2024, EURO-FINANCE AD generated net income from core business of BGN 731 thousand. The expenses for the period related to the company's current service amounted to BGN 655 thousand. The result before taxes was BGN 76 thousand.

The result for the same period in 2023 is BGN 592 thousand. The change is mainly due to the reported decrease in the prices of financial assets. The following table presents the Company's main net income related to its activities as an investment intermediary for the first quarter of the last two years in BGN thousand:

Main net income of the company related to the activity as an investment intermediary

Todioston	31.03.2024	31.03.2024
Indicator	BGN thousand	BGN thousand
Interest and similar income	130	92
Income from transactions in financial assets and instruments	79	506
Fees and commissions from transactions in financial instruments	415	469
Total:	624	1 067

Net interest income increased by 41.6% compared to the same period in the previous year. Fee and commission income decreased in amount by 11.6% compared to the previous year, and the result from transactions in financial assets decreased by 84.5%.

Significant events for Euro-Finance AD

For the period January - March 2024, there were no significant events for Euro-Finance Plc that are relevant to:

- » organisational changes in the company;
- » pending judicial, administrative or arbitration proceedings concerning liabilities or claims amounting to at least 10 per cent of the campaign's equity;
- » intra-company loans, guarantees or commitments.



New products or services developed by "Euro-Finance" AD

✓ Mobile app for EFOCS App Store and web platform

"Euro-Finance AD has launched for its users a mobile app for the App Store and web platform of EFOCS, where Xetra and BSE shares and ETFs can be traded, directly from iPhone or iPad and through a web app. The EFOCS platform is now available on the App Store and the web app offers easy access from any internet browser with no installation required. Both can be used with an existing username and password, and the advanced design and user-friendly interface ensure a smooth and intuitive experience when trading financial instruments.

The ability to trade thousands of stocks, funds and bonds on Börse Frankfurt not only via the desktop version of EFOCS, but also via the platform's other applications is also being developed.

✓ EFOCS mobile app for Android

"EURO-FINANCE AD has launched for its users the new EFOCS mobile app for Android, which can be used with an existing username and password, making it easier for users to manage their investments on the go.

EUROHOLD BULGARIA AD - INDIVIDUAL BASIS

The results of the individual activity of Eurohold Bulgaria AD for the first quarter of 2024 are available on the company's website www.eurohold.bg, in the "Financial Information" section.



DESCRIPTION OF THE MAIN RISKS

This section describes the risk factors affecting the Eurohold Group's core business.

This list of risks is not intended to be exhaustive. The order in which the risks are presented is not indicative of their likelihood of occurrence, nor of their potential impact on the Company's business, prospects, results of operations and financial condition.

Additional risks and uncertainties that are not currently known or that are currently considered immaterial could individually or cumulatively have a material adverse effect. In the event that any of the risks described in this section occur even in part or in combination with other risk factors or circumstances, it could have a material adverse effect on the Company.

The Group's future operational results may differ materially from past results as a consequence of the occurrence of the risks described herein. Although the Group monitors the impact of risks on the performance of its businesses, some of these risks are beyond our control. Given the dynamic macroeconomic environment at this time, it is possible that other risks and/or uncertainties may occur that are not currently known or that we are unable to assess or that are considered immaterial at this time and which risks could have a material adverse effect on the Group's business.

Each business sector, including the segments in which we operate, is subject to common risks, such as: changes in the macroeconomic environment, social, political, financial, regulatory and legislative changes. Our principal risks and uncertainties are those that may have the greatest impact on our Group's key priorities.

Climate risks

Eurohold Bulgaria AD falls within the scope of Directive (EU) 2022/2464 of 14 December 2022 on corporate sustainability reporting (CSRD). CSRD reporting will take place for the first time in 2025 as part of the annual consolidated management report for the 2024 reporting year.

Eurohold Bulgaria has embarked on a project to accelerate its sustainability journey, including implementing the requirements of the Task Force on Climate-related Financial Disclosures (TCFD). As a Group, we have recognised the significant risks posed by climate change to our operations and the wider environment.

A. NON-SYSTEMATIC RISKS

Non-systematic risks are associated with the overall investment risk specific to a company, as well as with the sector (industry) of the economy in which it operates.

⇒ Risks related to the activity and structure of Eurohold

To the extent that the activities of Eurohold Bulgaria AD are related to the management of assets of other companies, the same cannot be attributed to a separate sector of the national economy and is exposed to the industry risks of the subsidiaries. Eurohold Bulgaria's group companies operate in the following sectors: 'insurance', 'energy', and 'investment brokerage and asset management'.

The Company's financial results are directly linked to the financial performance and development trends of its business units. The impact of the individual risks of the subsidiaries is proportional to the share of the respective industry in the structure of Eurohold's long-term investment portfolio.

The main risk associated with the operations of Eurohold Bulgaria AD is the possibility of a reduction in the earnings of the companies in which it participates and on the receipt of dividends. In this regard, this may have an impact on the company's revenue growth as well as on the change in its profitability.



Deterioration in the performance of one or more subsidiaries could lead to deterioration in results on a consolidated basis. This in turn is also linked to the company's share price as a result of investors' expectations of the company's and the Eurohold Group's prospects, as the market price of the shares takes into account the business potential and assets of the economic group as a whole.

Eurohold continuously controls and monitors the development strategy of its economic group. All identified risks and potential risks that may affect the activities of the subsidiaries are monitored.

Eurohold Bulgaria acts flexibly in identifying risks related to subsidiaries that may have a negative effect on the Group as a whole, including divestments where necessary.



Specific risks associated with the activities of subsidiaries

▶ Insurance business

The inherent risk categories of the EIG, as an insurance holding company, are identified and classified in accordance with the identified risk categories. For risk accounting and reporting, the Group applies a standard formula by identifying and distinguishing the following risk categories at a consolidated level:

>> Sector risk

Sector risk arises from the situation and trends in the insurance sector. The main risks affecting the sector are:

- change in demand for insurance services and products;
- existence of strong competition and market fragmentation;
- lack of opportunities to expand the market in proportion to the increase in GDP;
- innovation risk low incidence of new product creation by established players and entry of new technologies disruptively affecting the market;
- regulatory change risks the core business of the EIG group companies is based on the current Solvency II-based regulatory framework in EU member and candidate countries, as well as established international insurance risk management practices.

Group companies seek to limit the impact of sector non-systematic risks on their business by maintaining a broad range of insurance and products in a broadly diversified portfolio and offering new products in line with changes in market demand. The aim is to enrich the range of insurance products offered, while at the same time having a flexible pricing policy tailored to the risk profile of the client. The Group also seeks innovative solutions in the field of new technologies, both in the area of sales and introduction of new products and in the area of claims handling.

>> Company risk

Enterprise risk combines business risk and financial risk. Business risk relates to the specific activities of the Group. This risk is defined as the uncertainty associated with earning revenues inherent in the industry in which the Group operates. The nature of the general insurance business is based on pricing and managing risk in its various manifestations through the management of a portfolio of insurance products.

The Group's business risk is characterised by:

- the inability to estimate the timing and magnitude of damage caused by events such as natural disasters,
 major accidents and acts of terrorism;
- the existence of liquidity risk;
- the existence of operational risks.



>> Business risk associated with the occurrence of large claims

Due to the representative nature of the product structure in the insurance portfolio of the EIG subsidiaries compared to that of the insurance sector in the respective countries, there are no specific business risks that are unique to the companies compared to the rest of the sector.

Natural disasters

These events can cause damage of a significant nature to insured property of individuals and companies as well as to motor vehicles.

With regard to the amount of damage that would be caused by natural catastrophes to motor vehicles insured with companies in the EIG group, it is considered to be minimal in view of two factors:

- The companies have a large portfolio of vehicles insured against natural catastrophes across several countries, which has the effect of spreading the risk of such catastrophes over a large population and therefore minimising the impact of disasters given that they affect a very limited territory;
- Insured cars are readily mobile and therefore the risk of damage from natural disasters is partially reduced given that some natural disasters are predictable and their territorial spread is relatively slow and limited.

The amount of damage to insured immovable property that companies could sustain from natural catastrophes is limited by the reinsurance programme maintained by the EIG. In order to monitor the exposure of the Companies' portfolio to the risk of natural catastrophic events, an assessment of the Companies' accumulated risk of such events is prepared on a quarterly basis by CRESTA zone.

Major accidents

The large industrial risks that can contribute to such events are extremely limited in the companies' portfolio, and their impact is severely limited by the fact that these accidents are fully covered by the companies' purchased reinsurance protection.

Terrorist acts

To date, there have been no acts of terrorism in Bulgaria, North Macedonia and Romania that could potentially threaten risks covered by general insurance companies. Under the general terms and conditions of Euroins, terrorism is an excluded risk under international clause G51.

Energy business

» Environmental and climate risk

Risk of negative impact on the environment

The Electrohold Group complies with the applicable domestic and international legislation in the field of sustainable development, ecology and environmental protection, in solidarity with the fundamental objectives and principles of environmental law. Specific actions are taken and policies are followed regarding sustainable development. Management is currently monitoring the emergence of risks and negative effects of climate change on the operations of the Electrohold Group, as well as its impact on climate change.

Risk related to the transition to a low carbon economy. For the most part, the risks associated with this stem from:

- Change in policies and regulations as a result of the implementation of European climate regulations by the relevant regulatory authorities in the Republic of Bulgaria.
- Change in the legislative framework in line with European climate documents and established policies;
- Change in technology regarding the distribution network needed to move towards a carbon neutral society.

The Group has obligations under EU energy efficiency policy and the current Energy Efficiency Obligations Scheme in the country and is committed to implementing measures to reduce energy consumption to end customers.



Climate change risk

Management monitors on an ongoing basis the emergence of climate change risks and negative impacts on the Group's operations, as well as its impact on climate change.

For the most part, climate change risks arise from:

- Change in policies and regulations as a result of the implementation of European climate regulations by the relevant regulatory authorities in the Republic of
- Change in regulations in line with European climate-related documents and approved policies;
- Change in distribution network technologies required to move towards a carbon neutral society;
- Negative climate-related effects on suppliers or customers that affect the company.

Regulatory risk

Regulatory risk relates to the impact that the existing regulatory framework or changes to the regulatory framework have on the Company's operations, as well as potential fines and penalties resulting from breaches of this framework.

The energy business is a highly regulated business, with the financial performance of companies operating in the energy sector directly dependent on a number of regulations and decisions of the government regulatory body (the EWRC). Companies are exposed to the risk that the regulator may not take into account all costs associated with their normal activities when setting electricity prices.

- Risks associated with the unpredictability of regulatory changes and the possible negative impact of these changes on the Company's operations;
- Risk of revocation of licenses;
- Risk of fines imposed by the CPC and the EWRC;
- Risk of the Company not being able to cover all of its operating costs under the End Supplier Licence, and the risk of no regulatory changes allowing for their reduction;
- Risks associated with the behaviour of key market participants and their impact on the electricity market;
- Risks associated with an increase in financial requirements on companies such as mandatory guarantees and deposits by key market participants;
- Risks related to the way the free electricity market is organised, modelled, structured and visioned;
- Risks related to the introduction of additional legal direct and indirect obligations on generators, traders, customers and grid companies in the free electricity market, including the increase and/or introduction of new charges, taxes, contributions, energy efficiency obligations.

The dynamics of regulatory changes related to the European Union's strategy for liberalisation and development of energy markets is also directly dependent on the political situation. Frequent changes in the political environment are a prerequisite for a more volatile and less predictable regulatory environment.

Market risk

Risk related to electricity consumption and the cost of purchasing energy for process costs in an organised exchange market due to economic, political, technological and climate change reasons, as well as the risk of liberalisation of the electricity market. These are risks that arise from causes external to the Company and the Company's ability to effectively influence the factors determining this risk is very limited. Market risks can be characterised as:

- Competition and switching risks in a free market;
- Risks associated with changes in wholesale electricity prices and their impact on the Company's energy position and expected trading margin;
- Risks resulting from the pronounced volatility and unpredictability of the wholesale market and the fundamentals influencing it (natural gas prices, fuels, CO2 emissions, renewables, EU policy, market mergers, climate change, etc.);
- Risks related to liquidity and adequate supply of long-term energy products in the wholesale market, matching the consumption profile of end customers;



- Risks due to seasonality, weather changes, generator maintenance programs, transmission capacity, generator outages, and other unforeseen events that may impact the wholesale electricity market;
- Risks associated with mispredictions, and/or abrupt changes in the wholesale market and the Company's
 inability to adapt its end-use customer portfolio to the changes;
- Risks related to market infrastructure, data exchange systems, security and information protection;
- Risks related to trading participant behaviour, experience and code of ethics;
- Risks arising from leaving positions of other participants in the Company's balancing group unfilled;
- Risks of non-renewal of contracts with end customers due to internal and external factors;
- Risk of changes in the regulatory framework, respectively inability to fully or partially pass on purchase costs to end customers' selling prices.

Other risks specific to the operations and industry of energy companies are:

- Risk that operations may be adversely affected by a reduction in electricity consumption due to economic, political or technological reasons;
- The business is exposed to the risk of climate change;
- The business is exposed to the risk of an increase in the cost of electricity as a result of an increase in the price of primary energy resources and stricter CO2 emission standards;
- Liberalisation of the electricity market in Bulgaria and increased competition;
- Risks associated with electricity supply disruptions;
- Litigation or other out-of-court proceedings or actions could have an adverse effect on our business, financial condition or results of operations;
- Risk of selecting an inappropriate market strategy;
- Risk of inability to retain and hire quality personnel;
- Strikes or other industrial action, and negotiations with trade unions could disrupt operations or increase its operating costs;
- Risks associated with the Company's obligation under the Energy Efficiency Act;
- Risk of inability or limitations in securing committed resources, including significant increases in the cost
 of financing and changes in interest rates.

Investment intermediary and asset management

The Group's investment intermediation and asset management activities are represented by the investment intermediary Euro-Finance AD. The risk in the financial intermediation and asset management sector is related to the high volatility of debt and equity markets, changes in financial sentiment and the investment culture of the population.

>> Market and credit risk

Euro-Finance AD's financial performance is subject to market risk and credit risk, respectively, given that a large portion of Euro-Finance AD's assets are invested in publicly traded fixed income securities denominated in several currencies, the market value of which changes daily. "Euro-Finance plc is clearly a very well capitalised company, given the regulatory requirements in force, but sudden and significant disruptions in the financial markets, as well as in the credit profile of the specific issuers of securities in whose instruments Euro-Finance plc has invested its capital, could have a material adverse effect on Euro-Finance plc's prospects, results and/or financial condition.

>> Settlement and clearing risk

As a leading and active local financial broker with an extensive local business in financial asset management and brokerage services, serving both institutional and individual investors, "Euro-Finance" AD settles and clears numerous transactions with many counterparties on a daily basis. The risk of communications error in the settlement process, although currently fully minimized, exists and could limit the Company's ability to effectively serve its clients, which could have a material adverse effect on Euro-Finance plc's prospects, results and/or financial condition.



>> Risk of change in the regulatory framework

"Euro-Finance" AD operates in a highly regulated environment and is obliged to carry out its activities in full compliance with the applicable legislation under the supervision of the relevant regulatory authority in Bulgaria (Financial Supervision Commission). As a supervised entity of the Financial Supervision Commission, Euro-Finance AD is obliged to fully comply with the mandatory rules and regulations, including newly adopted ones, of the local regulator. Any failure or even delay in complying with mandatory regulations could have a material adverse effect on Euro-Finance plc's prospects, results and/or financial condition.

>> Risks in information transmission and processing

"Euro-Finance" AD conducts all stock exchange transactions, asset management, currency trading and settlement activities only electronically and is therefore exposed to the risk of loss in the transmission of information or theft of personal and confidential information. Failure to provide continuity and the necessary level of protection to the flow of information could expose the Company's internal securities trading system, its databases and daily transactions to risks, which in turn could damage the Company's image in the eyes of its customers and counterparties. Any loss of full control over information flow could have a material adverse effect on Euro-Finance plc's prospects, results and/or financial condition.

⇒ Risks related to Eurohold's development strategy

Eurohold's future earnings and economic value depend on the strategy chosen by the senior management team of the company and its subsidiaries. Choosing an inappropriate strategy could lead to significant losses.

Eurohold Bulgaria AD seeks to manage the risk of strategic errors in its group by continuously monitoring the various stages in the implementation of its market strategy, and the results thereof. This is essential in order to be able to react promptly if a change is needed at a certain stage in the strategic development plan. Untimely or inappropriate changes in strategy could also have a material adverse effect on the Company's business, operating results and financial condition.

⇒ Risks related to the management of Eurohold. Operational risk

Operational risk is the risk of direct and indirect losses to the Group arising from various, internal factors related to operations, the integration of newly acquired companies, personnel, technology and infrastructure, as well as external factors other than credit, market and liquidity risk and arising from legal requirements and generally accepted rules of corporate ethics.

The likelihood of such events is assumed to be relatively low.

Eurohold continuously analyses and monitors the management of subsidiaries.

The Company, including the Group, pays particular attention to security and personal responsibility, especially with regard to access to information (including classified information and personal data information), information system and cyber security.

⇒ Risks associated with financing the activity

Eurohold Group's ability to grow and implement its development strategies depends to a large extent on its ability to raise capital. The volatility of the financial markets, as well as any apparent lack of trust between financial institutions, could make it significantly more difficult to raise long-term capital on reasonable terms.

The management of Eurohold Bulgaria AD supports the efforts of the Group's subsidiaries to attract banking resources for investment and to secure working capital. The volumes of these funds raised are maintained at certain levels and are authorised after demonstrating the economic efficiency for each company.

Management's policy is to raise financial resources from the market mainly in the form of equity securities (shares), debt instruments (bonds) and borrowings from banking and non-banking institutions, which it invests in its subsidiaries to finance their projects by increasing their capital or providing loans. Separately, Eurohold Bulgaria monitors the capital structure of each company and takes action to maintain regulatory capital requirements for each business segment by increasing their capital.



⇒ Risk of concentration

There is concentration risk, which is the possibility that a company may incur a loss due to a concentration of financial resources in a business sector or related parties. This risk is the possibility that the invested funds may not be fully recovered due to a recession in the investee business. The Company's management actively monitors this risk and seeks solutions, measures and actions to diversify the businesses in which it operates.

With the acquisition of the Energy Group in 2021, Eurohold diversifies the concentration risk in the largest insurance business to date.

⇒ Risk of lack of liquidity

Liquidity risk relates to the possibility that Eurohold Bulgaria AD or a subsidiary may not repay its liabilities in the agreed amount and/or when they fall due.

Eurohold Group companies seek to minimise this risk through optimal cash flow management within the Group. The Group applies an approach to ensure that the necessary liquidity resources are available to meet liabilities as they arise under normal or exceptional conditions, without incurring unacceptable losses or damaging the reputation of the individual companies and the economic group as a whole.

Subsidiaries undertake financial planning which seeks to meet the repayment of expenses and current liabilities, including the servicing of financial obligations. This financial planning minimises or completely excludes the potential effect of contingencies.

In the process of liquidity risk management, the group companies carry out intra-group financing with free cash resources.

⇒ Credit risk

Credit risk is the risk that a counterparty will not pay its obligation to a Group company. It relates to the possibility of a deterioration in the collectability of receivables which could lead to cash flow disruption and difficulty in making payments on borrowed/borrowed funds.

The Group is exposed to this risk in connection with various financial instruments such as the granting of loans, the incurrence of customer receivables, the deposit of funds and others. The Company's exposure to credit risk is limited to the carrying amount of financial assets recognised at the end of the reporting period.

⇒ Risk related to staff

The Eurohold Group's business is significantly dependent on the contribution of a number of individuals, members of the management and supervisory bodies, senior and middle management of the parent company and subsidiaries. There can be no assurance that these key employees will continue to work for Eurohold in the future. Eurohold's success will also be relative to its ability to retain and motivate these individuals. The Company's inability to maintain sufficiently experienced and qualified personnel for managerial, operational and technical positions could have an adverse effect on the Group's business as a whole, its operating results and its financial condition.

The Eurohold Group accepts this risk as material and implements policies to enhance employee motivation by providing a good environment for professional development, a competitive level of remuneration and a good working culture.

⇒ Risk of possible transactions between group companies with terms that differ from market terms

Relationships with related parties arise under agreements for temporary financial assistance to subsidiaries and in connection with transactions relating to the ordinary business activities of subsidiaries.

The risk of possible transactions between Group companies on terms that differ from market terms is the risk of achieving a low return on the intra-group financing provided. Another risk that may be incurred is that sufficient revenue, and hence a good profit for the relevant company, may not be realised in intra-group commercial transactions. At a consolidated level, this may have a negative impact on the profitability of the entire group.

Within Eurohold, transactions between the parent company and the subsidiaries and between the subsidiaries themselves, arising from the nature of their core business, take place on an ongoing basis. All transactions with related parties are carried out on terms that do not differ from normal market prices and in compliance with IAS 24 'Related Party Disclosures'.



Following the sale (mid-2022) of the automotive and leasing businesses, this risk has been significantly reduced.

B. SYSTEMATIC RISKS

⇒ Macroeconomic risk

Macroeconomic risk is the risk of shocks that may affect economic growth, population income, supply and demand, profit making by economic agents, etc. These shocks include global economic and business conditions, fluctuations in national currencies, political events, changes in legislation and regulatory requirements, national government priorities, etc. Trends in the macroeconomic environment affect market performance and the bottom line of all sectors in the economy.

The risk of the impact of the international environment on firms cannot be diversified and affects all economic actors, but on the other hand it can become a driver for the development and implementation of innovation and digitalisation that can dramatically change and increase business performance on a global scale.

Examples of macro-economic shocks include: the global economic crisis; the impact of the Covid-19 global pandemic in early 2020, including measures taken by the governments of affected countries; the slowdown in economic growth; the risk of systematic global financial fluctuations; recurrent fiscal imbalances; high levels of inflation; changes in exchange rates to certain currencies; volatility in energy prices; economic and political uncertainty in some regions of the world; reduced

Bulgaria has an open economy and its development depends directly on international market conditions. The development of Bulgaria's economy faces the risk of external influences and depends directly on international market conditions.

The macroeconomic situation and global economic growth are of key importance for the development of Eurohold Bulgaria AD and its subsidiaries, including the government policies of the respective countries in which the Group operates and, in particular, the regulations and decisions taken by the respective Central Banks, which affect monetary and interest rate policies, exchange rates, taxes, GDP, inflation, budget deficit and external debt, unemployment rates and income structure.

The occurrence in Bulgaria and in the countries of our operations, of adverse macroeconomic conditions including increases in unemployment and inflation, and fiscal instability could have a material adverse effect on the Company's/Group's business, financial condition and/or results of operations or expected growth of the Group.

The Eurohold Group has operations in a number of European countries in addition to Bulgaria and accordingly its overall financial position and the results of its operations are affected by the economic, legal and political conditions in these countries. Any deterioration in macroeconomic conditions in such countries or in the wider CEE/SEE region could adversely affect certain products and services offered by the Group and result in lower revenues than originally planned. In addition, general changes in government policy and regulatory systems in any such jurisdiction may result in increased operating costs and capital requirements for the Group. Any future periods of economic slowdown or slow economic growth in any of the markets in which the Group operates could have an adverse effect on the Group's business, financial condition, cash flows, results of operations or prospects.

Eurohold Bulgaria seeks to monitor the likelihood of macroeconomic risk and develops group measures to mitigate, to the extent possible, the effects that the presence of this risk may have. However, the Holding cannot completely exclude and limit its impact on the business, financial position, earnings and cash flows at group level. There is also the possibility that the occurrence of this risk could exacerbate other risks or a combination of risks.

Macroeconomic risks at the date of preparation of this Report

Military actions on the territory of Ukraine and the Middle East

The military conflicts in Ukraine and the Middle East raise at the global level possible manifestations of risks related to the reduction of economic activity and financial markets, supply chain problems, price increases and inflation, etc.

The effects and economic implications of the hostilities between Russia and Ukraine and those in the Middle East cannot be fully assessed at this stage of development, but indicate a very serious impact on the world economy. Weaker global economic activity or a further slowdown in the pace of world trade could also depress growth in the euro area.

If the conflict were to continue, the economic damage would be significant for all sectors of the economy, both in Bulgaria and the EU, including the sectors and regions in which the Eurohold Group operates. Eurohold's management is monitoring with concern the development of the military conflict between Russia and Ukraine and



is assessing its impact on the Group's business with a view to taking measures, decisions and specific actions to mitigate the impact on the Group. "Eurohold Bulgaria AD, through its subsidiary Euroins Insurance Group, owns investments in two insurance companies in Ukraine and, until the end of 2022, also owned one company in Belarus and one with a minority interest in Russia.

At the end of 2022, the management of Eurohold Bulgaria and its subsidiary Euroins Insurance Group decided to divest the insurance group of its interests in companies in Belarus (100%) and Russia (associate 48.61%). These holdings added insignificant values to the consolidated results against the Assets of the Insurance Subholding and the Assets of Eurohold Bulgaria plc. EIG's business in the two countries accounted for less than 1% of the insurance group's 2022 revenue.

Macroeconomic forecast

According to the ECB's latest Economic Bulletin, issue 4/2024 - the euro area economy grew by 0.3% in the first quarter of 2024, after five quarters of stagnation. It recovers in early 2024 by more than expected in the ECB experts' March 2024 forecasts, helped by net trade and rising household spending. Growth in the short term is maintained at a higher rate than forecast. Annual average real GDP growth is expected to be 0.9% in 2024 and to accelerate to 1.4% in 2025 and to 1.6% in 2026. Compared with the March 2024 forecasts, the GDP growth outlook has been revised up for 2024 due to surprising positive data at the beginning of the year and better incoming information.

Source: www.ecb.europa.eu

In the June 2024 Macroeconomic Forecast of the BNB, Bulgaria's real GDP growth is expected to reach 2.1%, which will be determined by the positive contribution of domestic demand, while net exports and changes in inventories are expected to have negative contribution. The acceleration of real GDP growth compared to the previous year is mainly influenced by the expected narrowing of the strongly negative contribution of stocks observed in 2023. The dynamics of net exports reflect the projected greater growth of imports relative to exports of goods and services. Real GDP growth is forecast to accelerate to 3.2% in 2025 and then slow to 2.9% in 2026, with this dynamic largely driven by the underlying profile of public investment and related with them import.

Source: www.bnb.bg

"Eurohold Bulgaria" AD strives to monitor the probability of the manifestation of the macroeconomic risk and develops group measures to mitigate as much as possible the impact of the effects that the presence of this risk may have. However, the Holding cannot completely exclude and limit its influence on the business, financial position, profits and cash flows at the group level. There is also the possibility that the occurrence of this risk may exacerbate other risks or a combination of risks.

\Rightarrow Risk of force majeure events

Force Majeure Circumstances are all natural disasters and other cataclysms such as sudden climatic changes, floods, earthquakes, civil disobedience, clashes, strikes, acts of terrorism and war and the like which are of an unforeseeable nature. Acts of God may also be failures of the physical plant of a mechanical nature due to human or systematic error. The occurrence of such events may disrupt the normal operations of the Company until the damage caused is repaired. They may also result in an unpredictable change in investor attitude and interest in relation to the market for the equity and debt securities issued by the Company.

Force majeure circumstances may also arise which could have a severe impact on the overall macroeconomic and international environment. An example of such risk is the "Pandemic" declared by the World Health Organization from the coronavirus epidemic (COVID-19) developing in early 2020, as well as the military conflict between Russia and Ukraine.

⇒ Political risk

Political risk reflects the impact of the political processes in the country on the business and investment process and, in particular, on the return on investment. The degree of political risk is determined by the likelihood of adverse changes in the direction of the government's long-term economic policy, which may have a negative impact on investment decisions. Other factors related to this risk are possible legislative changes and changes in the tax system affecting the business and investment climate in the country.

The Republic of Bulgaria is a country with political and institutional stability, based on modern constitutional principles such as a multi-party parliamentary system, free elections, ethnic tolerance and a clear system of separation of powers.

Political risks include the successful continuation of Bulgaria's integration into the European Union (EU).



After our country's accession to the EU in early 2007, economic reforms were imposed in the name of our country's integration into the European Union. In the future, economic growth will depend on the political will to continue the economic reforms in order to implement the best market practices of the EU in economic, political, social, legal, financial terms.

At present, the political situation in Bulgaria is not very stable. This instability has manifested itself in April 2021, when the country faces the impossibility of forming a regular and stable government. This is contributing to a delay in Bulgaria's preparations for euro area accession.

Notwithstanding the stable policies pursued to date, there can be no assurance that factors will not emerge in the country that would give rise to social and political tensions, lead to a significant and abrupt change in political and economic conditions, which could have a material adverse effect on the business of the Company and its Group.

⇒ Country credit risk

Credit risk is the likelihood of a country's international credit ratings deteriorating. Low credit ratings of the country can lead to higher interest rates, more difficult financing conditions for economic entities, including Eurohold.

Credit ratings serve as a basis for measuring and determining a country's credit risk. The latest credit ratings awarded to Bulgaria are as follows:

On 25.05.2024, the international rating agency S&P Global Ratings confirmed the long-term and short-term credit rating of Bulgaria in foreign and local currency 'BBB/A-2'. The outlook for the rating remains positive.

S&P Global Ratings notes that if a stable government is formed quickly after the June elections and a prolonged period of instability such as that experienced in 2021-2023 is avoided, there is not expected to be a significant delay in the country's accession to the eurozone. Bulgaria still does not meet the price stability criterion of the convergence criteria that all countries must meet before joining. The rating agency believes that even if Bulgaria does not join the Eurozone in 2025, this will probably be postponed only until January 1, 2026.

From S&P Global Ratings accept that Bulgaria's economy has strong prospects for growth in the next few years. They forecast real GDP growth of just under 3% on average over 2025-2027, supported mostly by increased domestic demand.

Bulgaria has one of the best fiscal results of the countries in Central and Eastern Europe and the rating agency estimates that current fiscal plans will lead to deficits below 3% of GDP by 2027, keeping debt, net of liquid government assets, around 20% of GDP by 2027

S&P Global Ratings report that they may raise the rating in the next two years, potentially by several notches, if Bulgaria becomes a member of the Eurozone.

S&P Global Ratings would revise the outlook to stable if the prospect of Bulgaria joining the eurozone becomes less likely.

Source: www.minfin.bg

On 27.04.2024, the international rating agency Fitch Ratings confirmed the long-term credit rating of Bulgaria in foreign and local currency 'BBB' with a positive outlook.

Bulgaria's rating is supported by the country's strong external economic and fiscal position compared to countries with the same rating, the reliable political framework of EU membership and the long-term functioning of the currency board regime.

The positive outlook reflects the prospects for the country's membership in the Eurozone, which would lead to further improvements in the indicators of the country's external position. Despite a delay in the process of adopting the euro beyond January 2025 and renewed political uncertainty, Fitch Ratings reports that there is broad political commitment at local and EU level to adopt the euro. All legislative measures that reflect the commitments after entering the Exchange Rate Mechanism II have been adopted. The Central Bank Law was passed in February 2024.

Adoption of the euro: Inflation (according to the HICP) in Bulgaria has fallen significantly, but remains above that of the three best performing EU member states. Fitch Ratings expects that the country will not meet the price stability criterion in mid-2024.

Gradual recovery of growth: The Bulgarian economy grew by 1.8% in 2023, supported by strong household consumption, positive net exports and steady growth in government investment.

Slower decline in inflation: HICP inflation was 3.1% in March 2024, above the EU27 level of 2.6% but below the peak of 15.6% in September 2022.

Larger medium-term fiscal deficits: The General Government sector deficit was 1.9% of GDP in 2023. A stable labour market boosted income from personal income tax and social contributions, while higher social and capital



expenditure weighed on the expenditure side of the budget. Fitch Ratings forecast a budget deficit of 2.9% in 2024 and 3% in 2025.

Factors that could lead to positive action on the rating are: Further progress in joining the eurozone, such as confirmation that Bulgaria has met the membership criteria and greater certainty about the likely timing of euro adoption; increasing growth potential by implementing structural and management reforms to improve the business environment and/or efficient use of EU funds.

Factors that could lead to negative rating actions are: Lack of progress in joining the Eurozone due to continued political instability or failure to meet convergence criteria; weaker prospects for economic growth, as a result of unfavourable political developments, which complicate the implementation of reforms.

Source: www.minfin.bg

The adoption of a consistent and long-term economic policy in Bulgaria would be a valid reason for the potential increase in the country's credit rating, which in turn would have a favourable impact on the economic group of Eurohold, expressed in the Group's financing opportunities. In the event of a downgrading of Bulgaria's credit rating, as a result of the unstable governance of the country, there may be a negative impact on the Group and on the cost of financing, except in the event that its loan agreements are with fixed interest rates.

⇒ Inflation risk

Inflation risk is associated with the likelihood that inflation will affect real investment returns. The main risks related to the inflation forecast relate to the dynamics of international prices and the rate of economic growth in Bulgaria. International prices of raw materials and food products may rise more significantly as a result of political crises such as are currently available or an increase in demand. The limited supply of some agricultural goods and especially cereals internationally in connection with adverse climatic events or force majeure circumstances may additionally cause higher inflation in the country.

⇒ Inflation and consumer price index for June 2024 (according to NSI data)

Consumer Price Index (CPI)		
Monthly inflation	June 2024 / May 2024	-0.2%
Annual inflation	June 2024 / June 2023	+2.5%
Inflation from early 2024	June 2024 / December 2023	+0.2%
Average annual inflation	July 2023 - June 2024 / July 2022 - June 2023	+4.6%

Harmonized Index of Consumer Prices (HICP)					
Monthly inflation	June 2024 / May 2024	+0.2%			
Annual inflation	June 2024 / June 2023	+2.8%			
Inflation from early 2024	June 2024 / December 2023	+0.7%			
Average annual inflation	July 2023 - June 2024 / July 2022 - June 2023	+4.7%			

Price index for the small basket (ICPM)						
Monthly inflation	June 2024 / May 2024	-0.3%				
Inflation from early 2024	June 2024 / June 2023	+0.1%				

Source: www.nsi.bg

⇒ The macroeconomic forecast of the BNB.

According to the March 2024 BNB Macroeconomic Forecast, annual inflation, measured by the Harmonized Index of Consumer Prices (HICP), is expected to slow to 2.3% at the end of 2024, and average annual inflation to reach 3.0%. Apart from the base effects of the strong increase in prices in the previous year, the slowdown in inflation in 2024 is also due to the assumed declines in the international prices of energy raw materials, as well as the cheapening of some groups of goods and services with administratively determined prices.

Source: www.bnb.bg

In general, inflation can affect the amount of the Company's expenses, since part of the company's liabilities are interest-bearing. Their service is linked to the current interest rates, which also reflect the inflation rates in the country. Therefore, the maintenance of low inflation levels in the country is considered a significant factor for the activity of the Eurohold group.

At the present moment and in general, the currency board mechanism provides guarantees that the inflation in the country will remain under control and will not have an adverse impact on the economy of the country, and in particular on the activities of the Company and its group, and from there on its possibility to service its debt positions.

However, the current geopolitical situation in Europe makes the outlook for inflation in the Eurozone very uncertain and depends crucially on the development of the military conflict, the impact of current sanctions and possible further measures.



Given this, users of this Report should carefully consider and account for both current levels of inflation risk and future opportunities for its manifestation.

⇒ Currency risk

This risk is related to the possibility of depreciation of the local currency. For Bulgaria specifically, this is a risk of premature rejection of the conditions of the Currency Board at a fixed exchange rate of the national currency. On July 10, 2020, the European Central Bank announced that Bulgaria was officially accepted into the ERM II currency mechanism. The central rate of the Bulgarian lev is fixed at 1 euro = 1.95583 leva. It was accepted that Bulgaria joins the currency mechanism with its existing currency board regime, as a unilateral commitment and without additional requirements to the ECB. The agreement on the participation of the Bulgarian lev in Currency Mechanism II (CM II) is accompanied by a firm commitment of the Bulgarian authorities to conduct prudent economic policies with the aim of preserving economic and financial stability and achieving a high degree of sustainable economic convergence.

Any significant depreciation of the BGN may have a significant adverse effect on business entities in the country, including the Company. Risk also exists when the income and expenses of a business entity are formed in different currencies. The exposure of business entities operating on the territory of Bulgaria to the US dollar, which is the main currency of a significant part of the world markets of raw materials and products, is particularly pronounced.

The Company's activity does not imply exposure to a significant currency risk, because almost all its operations and transactions are denominated in Bulgarian leva and euro, and the latter has a fixed exchange rate against the leva.

Significant changes in the various exchange rates of subsidiaries outside Bulgaria, namely in North Macedonia, Ukraine, Georgia and Romania, respectively - Macedonian denar (MKD), Ukrainian hryvnia (UAH), Georgian lari (GEL) and Romanian leu (RON), whose exchange rate is determined almost freely in the local currency market would have a corresponding reflection in the group results of Eurohold. The consolidated revenues of "Eurohold Bulgaria" AD will be exposed to currency risk depending on the movement of these currencies against the euro.

⇒ Interest rate risk

Interest rate risk is related to the possibility of changing the prevailing interest rates in the country. Its influence is expressed by the possibility that the net income of the companies will decrease as a result of an increase in the interest rates at which the Issuer finances its activity. This risk can be managed through the balanced use of different sources of financial resources.

The increase in interest rates, other things being equal, would affect the cost of the financial resource used by the Company in implementing various business projects. Also, it can affect the size of the company's expenses, since not a small part of the company's liabilities are interest-bearing and their servicing is related to current interest rates

⇒ Risk of high levels of unemployment

The risk associated with unemployment is characterized by a drop in the demand for labor force, influenced by the real aggregate demand in the economy, as a result of which the real purchasing activity of a part of the economic entities decreases.

High levels of unemployment can seriously threaten economic growth in the country, which in turn can lead to a contraction of consumption and a decrease in the revenues realized by economic entities in the country, including the revenues realized by the Company and its subsidiaries.

⇒ Data on unemployment in Bulgaria (according to the latest data of NSI)

	Ame Q1 Q1	endment 2024/ 2023	total	men	women
Unemployment rate in the first quarter of 2024	+0.6	5%	5.0%		
Unemployed persons		152.5	82.2	71.7	
			thousand.	thousand.	thousand.
The long-term unemployment rate			2.6%		

Source: www.nsi.bg



⇒ Regulatory risk

Regulatory risk is related to the impact of the existing regulatory framework or its change on the Company's activities. This regulatory framework includes the legislation in Bulgaria, the EU and the countries where the Eurohold group companies operate.

The regulatory risk will be affected by changes in the regulations regulating the activities of public companies in Bulgaria and the EU, which will impose additional requirements and restrictions on public companies. It may also concern sectoral legislation relating to subsidiaries.

The Eurohold Group operates in a highly regulated environment in various European countries. The possibility of more radical changes in the regulatory framework, in the interpretation or practice of applying the legislation, as well as in divergence in the legislation and regulations in Bulgaria and in the countries in which the Group operates, may have an adverse effect on the activity as a whole, the operational results, and her financial status.

Regulatory risk may also be related to potential fines and sanctions resulting from violations of the regulatory framework, as well as affect the Company's reputation, which in turn may affect the share price.

⇒ Risk of increased competition

All sectors in which Eurohold Group subsidiaries operate are characterized by a highly competitive environment. The future success of the group will depend on the ability of Eurohold and its subsidiaries to remain competitive compared to other companies operating in the given market segment.

C. RISK MANAGEMENT AND MINIMISATION MECHANISMS

The elements outlining the framework for the management of individual risks are directly related to specific procedures for the timely prevention and resolution of potential difficulties in the operations of Eurohold Bulgaria AD. They include ongoing analysis in the following areas:

- » market share, pricing policy, market research and market development and market share studies;
- » active investment management across sectors and industries;
- » a comprehensive policy for the management of the assets and liabilities of the Company and the Group to optimise the structure, quality and return on assets;
- » optimising the structure of funds raised to ensure liquidity and reduce finance costs across the Group;
- » effective cash flow management at group level;
- » optimising administration, management and external service costs;
- » human resource management.

Overall risk management is focused on minimising potential negative effects that could impact the Group's financial performance. Financial risks are identified, measured and monitored on an ongoing basis using various controls to determine appropriate pricing for the services and products offered by Eurohold Group companies and for the borrowed capital raised by them. Adequate assessment is made of market circumstances, the investments made in the Group and the forms in which available liquidity is maintained, without undue concentration of risk.

The occurrence of unforeseen events, misjudgement of current trends, and a host of other micro- and macroeconomic factors may affect the judgment of the Company's management team.



INFORMATION ON LARGE RELATED PARTY DEALS DURING THE FIRST QUARTER OF 2024

All significant transactions concluded by Eurohold Bulgaria AD and its subsidiaries are disclosed in the "Significant Events" section of this consolidated Activity Report, as well as in the Appendices to the Interim condensed consolidated financial statements for the first quarter of 2024.

Sofia, 02 August 2024

Assen Minchev,

Executive Director

Milena Guencheva,

Prosecutor

1

Interim condensed consolidated financial statements

as of March 31, 2024



Interim condensed consolidated statement of profit or loss and other comprehensive income for the first quarter of 2024

-			31.3.2023
In thousand BGN	Note	31.3.2024	Restated
Continuing operations			
Revenue from energy business	3	570 628	726 794
Expenses for energy business	4	(444 783)	(571 042)
Gross profit from energy business		125 845	155 752
Insurance revenue	5	117 591	104 780
Insurance expenses	6	(90 136)	(121 163)
Net result from reinsurance contracts held	7	(18 651)	(77 874)
Net finance and investment income/(expenses) from insurance	8	8 053	16 484
Gross profit/(loss) from insurance business		16 857	(77 773)
Commission income from asset management and brokerage		327	355
Expenses for asset management and brokerage		(56)	(33)
Gross profit from asset management and brokerage		271	322
Gross profit		142 973	78 301
Dividend income	9	2	4
Other operating income	10	14 114	9 553
Profit/(loss) from transactions with financial instruments	11	2 925	465
Administrative expenses	12	(42 580)	(45 934)
Reintegration /(expenses) for impairment of financial assets, net	13	(587)	(1 858)
Other operating expenses	14	(8 615)	(5 686)
EBITDA		108 232	34 845
Depreciation and amortization expenses	15	(28 716)	(27 158)
EBIT		79 516	7 687
Finance income	16	861	808
Finance costs	17	(31 192)	(27 388)
Net profit/(loss) on foreign exchange differences	18	175	(66)
EBT		49 360	(18 959)
Income tax expenses	19	(4 474)	(8 229)
Net profit/(loss) for the period from continuing operations		44 886	(27 188)
Discontinued operations			
Net profit for the period from discontinued operations	38	-	138 991
Net profit for the period		44 886	111 803
Net profit/(loss), attributable to:			
Owners of the parent		44 436	105 637
Non-controlling interest		450	6 166

Prepared by: Represented by:

/Ivan Hristov/ /Asen Minchev, Executive Director/ /Milena Guentcheva, Procurator/



Interim condensed consolidated statement of profit or loss and other comprehensive income for the first quarter of 2024 (continued)

In thousand BGN	Note	31.3.2024	31.3.2023 Restated
Net profit for the period		44 886	111 803
Other comprehensive income			
Items that will be reclassified to profit or loss:			
Exchange differences on translating foreign operations		486	128
Items that will not be reclassified to profit or loss:			
Change in fair value of non-financial assets		-	200
Other comprehensive income for the period, net of taxes		486	328
Total comprehensive income for the period, net of taxes		45 372	112 131
Other comprehensive income for the period attributable to:			
Owners of the parent		44 625	105 739
Non-controlling interest		747	6 392
		45 372	112 131

Prepared by: Represented by:

/Ivan Hristov/ /Asen Minchev, Executive Director/ /Milena Guentcheva, Procurator/



Interim condensed consolidated statement of financial position as at 31.3.2024

In thousand BGN	Note	31.3.2024	31.12.2023
ASSETS			
Cash and cash equivalents	20	296 990	226 779
Fixed-term deposits at banks	21	30 147	30 505
Reinsurance contract assets held	22	205 439	200 970
Reinsurance contract assets issued	22	9 273	9 273
Insurance contract assets	22	326	248
Trade and other receivables	23	387 923	461 404
Financial assets	27	465 901	419 676
Inventories	26	27 241	23 975
Property, plant and equipment	24	889 495	869 827
Intangible assets	25	91 472	93 916
Investments accounted for using the equity method	29	13 180	12 657
Goodwill	30	116 883	116 883
Deferred tax assets	28	8 894	8 908
TOTAL ASSETS		2 543 164	2 475 021

Prepared by: Represented by:

/Ivan Hristov/ /Asen Minchev, Executive Director/ /Milena Guentcheva, Procurator/



Interim condensed consolidated statement of financial position as at 31.3.2024 (continued)

In thousand BGN	Note	31.3.2024	31.12.2023
EQUITY AND LIABILITIES		_	
Equity			
Share capital	36	260 500	260 500
Treasury shares	36	(77)	(77)
Share premium reserve		144 030	144 030
General reserves		7 641	7 641
Revaluation and other reserves		1 327	846
Accumulated loss		(307 481)	(384 999)
Profit/(loss) for the current period		44 436	77 242
Equity attributable to owners of the parent		150 376	105 183
Non-controlling interest		20 945	19 907
Total equity		171 321	125 090
Subordinated loans	31	75 270	55 265
LIABILITIES		_	
Bank and non-bank loans	32	1 042 586	1 034 043
Obligations on bond issues	33	222 597	217 588
Trade and other payables	34	550 084	571 433
Insurance contracts liabilities issued	35	447 318	438 113
Reinsurance contracts liabilities held	35	16 845	15 408
Deferred tax liabilities	28	17 143	18 081
Total liabilities		2 296 573	2 294 666
Total liabilities and subordinated loans		2 371 843	2 349 931
TOTAL EQUITY AND LIABILITIES		2 543 164	2 475 021

Prepared by: Represented by:

/Ivan Hristov/ /Asen Minchev, Executive Director/ /Milena Guentcheva, Procurator/



Interim condensed consolidated statement of cash flows for the first quarter of 2024

	31.3.20				
In thousand BGN	Note	31.3.2024	Restated		
Operating activities					
Profit/(loss) for the period before tax from continuing					
operations:		49 360	(18 959)		
Profit for the period before tax from discontinued operations:			138 991		
Adjustments for:		_	130 991		
Depreciation and amortisation	15	28 716	27 158		
Foreign exchange (loss)/gain	15	(175)	27 138		
Dividend income		(2)	(4)		
		587	1 858		
Impairment expenses under IFRS 9 Profit/(loss) from investments accounted for using the equity		367	1 030		
method		523	-		
Loss/(Gain) on sale of investments		(2 934)	105		
Net investment income (interest income and expense)		27 630	26 096		
Other non-cash adjustments		(17 372)	19 164		
Operating profit before change in working capital		86 333	194 475		
Change in trade and other receivables		73 481	145 003		
Change in inventories		(3 266)	(19)		
Change in trade and other payables and other adjustments		(29 892)	(67 282)		
Cash generated from operating activities		126 656	272 177		
Interest received		966	1 178		
Income tax paid		-	(319)		
Net cash flows from operating activities		127 622	273 036		
Investing activities					
Payments for property, plant and equipment		(33 256)	(29 255)		
Proceeds from sale of property, plant and equipment		3	3		
Loans granted		(10 319)	(1 137)		
Repayment of loans granted, including net investment in finance					
lease		9 800	6 780		
Interest received on loans granted		603	<u> </u>		
Payment for purchased of financial assets		(51 569)	(167 517)		
Proceeds from sale of financial assets		21 225	76 072		
Dividends received		_	74		
Effect of exchange rate changes		3	(47)		
Other proceeds from investing activities, net		(1 131)	314		
Net cash flows from investing activities		(64 641)	(114 713)		

Prepared by: Represented by:

/Ivan Hristov/ /Asen Minchev, Executive Director/ /Milena Guentcheva, Procurator/



Interim condensed consolidated statement of cash flows for the first quarter of 2024 (continued)

			31.3.2023
In thousand BGN	Note	31.3.2024	Restated
Financing activities			
Proceeds from loans	42	21 098	18 604
Repayment of loans	42	(7 424)	(20 143)
Lease payments		(588)	(2 091)
Paid interest, fees, and commissions on loans with investment			
purpose		(6 001)	(6 639)
Other payments/(proceeds) from financing activities, net		145	(531)
Net cash flows from financing activities		7 230	(10 800)
Net increase in cash and cash equivalents		70 211	147 523
Cash and cash equivalents at the beginning of the period	20	226 779	214 012
Cash and cash equivalents at the end of the period	20	296 990	361 535

Prepared by: Represented by:

/Ivan Hristov/ /Asen Minchev, Executive Director/ /Milena Guentcheva, Procurator/



Interim condensed consolidated statement of changes in equity for the first quarter of 2024

In thousand BGN	Share capital	Share premium	General reserves	Revaluation and other reserves	Retained earnings/ (losses)	Equity attributable to equity holders of the parent	Non-controlling interest	Total equity
At 1 January 2023 (restated)	260 423	144 030	7 641	(309)	(377 422)	34 363	17 226	51 589
Loss for the period	-	-	-	-	105 637	105 637	6 166	111 803
Other comprehensive income	-	-	-	102	-	102	226	328
Total comprehensive income		-	-	102	105 637	105 739	6 392	112 131
Other changes	-	-	-	(1 160)	(357)	(1 517)	(389)	(1 906)
At 31 March 2023	260 423	144 030	7 641	(1 367)	(272 142)	138 585	23 229	161 814
At 1 January 2024	260 423	144 030	7 641	846	(307 757)	105 183	19 907	125 090
Profit for the period	-	-	-		44 436	44 436	450	44 886
Other comprehensive income	-	-	-	189	-	189	297	486
Total comprehensive income	-	-	-	189	44 436	44 625	747	45 372
Other changes	-	-	-	292	276	568	291	859
At 31 March 2024	260 423	144 030	7 641	1 327	(263 045)	150 376	20 945	171 321

Prepared by: Represented by:

/Ivan Hristov/ /Asen Minchev, Executive Director/ /Milena Guentcheva, Procurator/



Interim condensed consolidated statement of profit or loss and other comprehensive income for the first quarter of 2024 by segments

	-	31.3.2024	31.3.2024	31.3.2024	31.3.2024	31.3.2024	31.3.2024
	•				Asset		
			Energy	Insurance	management	Parent	
In thousand BGN	Note	Consolidated	business	business	and brokerage	company	Eliminations
Continuing operations							
Revenue from energy business	3	570 628	570 647	-	-	-	(19)
Expenses for energy business	4	(444 783)	(444 783)	-	-	-	
Gross profit from energy business		125 845	125 864	-	-	-	(19)
Insurance revenue	5	117 591	-	119 673	-	-	(2 082)
Insurance expenses	6	(90 136)	-	(90 136)	-	-	
Net result from reinsurance contracts held	7	(18 651)	-	(18 651)	-	-	
Net finance and investment income/(expenses) from insurance	8	8 053	-	8 263	-	-	(210)
Gross profit/(loss) from insurance business		16 857	-	19 149	-	-	(2 292)
Commission income from asset management and brokerage		327	-	-	470	-	(143)
Expenses for asset management and brokerage		(56)	-	-	(56)	-	
Gross profit from asset management and brokerage		271	-	-	414	-	(143)
Gross profit		142 973	125 864	19 149	414	-	(2 454)
Dividend income	9	2	-	-	2	-	
Other operating income	10	14 114	14 056	-	58	-	
Profit/(loss) from transactions with financial instruments	11	2 925	2 848	-	78	(1)	
Administrative expenses	12	(42 580)	(41 147)	(1 897)	(584)	(1 162)	2 210
Reintegration /(expenses for) impairment of financial assets, net	13	(587)	(864)	-	(1)	278	
Other operating expenses	14	(8 615)	(119)	(8 496)	-	-	
EBITDA		108 232	100 638	8 756	(33)	(885)	(244)
Depreciation and amortisation expenses	15	(28 716)	(26 997)	(1 597)	(71)	(51)	
EBIT		79 516	73 641	7 159	(104)	(936)	(244)
Finance income	16	861	686	-	176	173	(174
Finance costs	17	(31 192)	(23 016)	(3 576)	(45)	(4 973)	418
Net loss on foreign exchange differences	18	` 175		131	` 49	(5)	
EBT		49 360	51 311	3 714	76	(5 741)	
Income tax expenses	19	(4 474)	(4 306)	(168)	-	-	
Net profit/(loss) for the period from continuing operations		44 886	47 005	3 546	76	(5 741)	
Discontinued operations						•	
Net profit for the period from discontinued operations	38	-	-	_	-	-	
Net profit/(loss), attributable to:		44 886	47 005	3 546	76	(5 741)	
Owners of the parent		44 436	47 005	3 447	76	(5 741)	(351
Non-controlling interest		450		99	_	. ,	35

Consolidated assets and liabilities by business segments as at 31.3.2024

Total assets	2 543 164	2 232 254	833 326	27 986	632 294	(1 182 696)
Total liabilities and subordinated loans	2 371 843	1 320 292	677 185	5 199	419 328	(50 161)



Interim condensed consolidated statement of profit or loss and other comprehensive income for the first quarter of 2023 by segments

	-	31.3.2023	31.3.2023	31.3.2023	31.3.2023	31.3.2023	31.3.2023
	-				Asset		
		Consolidated	Energy	Insurance	management	Parent	
In thousand BGN	Note	(Restated)	business	business	and brokerage	company	Eliminations
Continuing operations							
Revenue from energy business	3	726 794	726 811	-	-	-	(17)
Expenses for energy business	4	(571 042)	(571 042)	-	-	-	-
Gross profit from energy business		155 752	155 769	-	-	-	(17)
Insurance revenue	5	104 780	-	106 851	-	-	(2 071)
Insurance expenses	6	(121 163)	-	(121 846)	-	-	683
Net result from reinsurance contracts held	7	(77 874)	-	(77 874)	-	-	-
Net finance and investment income/(expenses) from insurance	8	16 484	-	16 889	-	-	(405)
Gross profit/(loss) from insurance business		(77 773)	-	(75 980)	-	-	(1 793)
Commission income from asset management and brokerage		355	-	-	502	-	(147)
Expenses for asset management and brokerage		(33)	-	-	(33)	-	
Gross profit from asset management and brokerage		322	-	-	469	-	(147)
Gross profit		78 301	155 769	(75 980)	469	-	(1 957)
Dividend income	9	4	-	-	4	-	-
Other operating income	10	9 553	6 546	2 987	6	17	(3)
Profit/(loss) from transactions with financial instruments	11	465	(105)	-	507	55	8
Administrative expenses	12	(45 934)	(44 955)	(720)	(489)	(1 366)	1 596
Reintegration /(expenses for) impairment of financial assets, net	13	(1 858)	(1 782)	-	4	(80)	-
Other operating expenses	14	(5 686)	(5 686)	-	-	-	-
EBITDA		34 845	109 787	(73 713)	501	(1 374)	(356)
Depreciation and amortisation expenses	15	(27 158)	(25 601)	(1 432)	(69)	(56)	-
EBIT		7 687	84 186	(75 145)	432	(1 430)	(356)
Finance income	16	808	665	-	143	243	(243)
Finance costs	17	(27 388)	(19 730)	(1 953)	(51)	(6 400)	746
Net loss on foreign exchange differences	18	(66)	-	(128)	68	(6)	-
EBT		(18 959)	65 121	(77 226)	592	(7 593)	147
Income tax expenses	19	(8 229)	(8 108)	(121)	-	-	-
Net (loss)/profit for the period from continuing operations		(27 188)	57 013	(77 347)	592	(7 593)	147
Discontinued operations							
Net profit for the period from discontinued operations	38	138 991	-	138 991	-	-	-
Net profit/(loss), attributable to:		111 803	57 013	61 644	592	(7 593)	147
Owners of the parent		105 637	57 013	61 574	592	(7 593)	(5 949)
Owners of the parent		6 166		70			6 096

	=					
Total assets	2 475 021	2 207 076	789 961	29 314	631 830	(1 183 160)
_Total liabilities and subordinated loans	2 349 931	1 346 244	638 154	6 603	413 123	(54 193)

2

Notes to the interim condensed consolidated financial statements

as at March 31, 2024



Notes to the Interim condensed consolidated financial statements

1. GENERAL INFORMATION ABOUT THE GROUP

1.1 Scope of Activity

The main activity of Eurohold Bulgaria AD (Parent Company) and its subsidiaries (the Group) consists of energy, insurance and asset management and brokerage.

Eurohold Bulgaria AD has UIC 175187337 and is headquartered in Bulgaria Sofia, Iskar region, 43 Christopher Columbus Blvd.

The Parent company has the following scope of activity: acquisition, management, assessment and sale of shares in Bulgarian and foreign companies, acquisition, management and sale of bonds, acquisition valuation and sale of patents, assignment of licenses for use of company patents, in which the Parent Company participates, as well as financing of companies in which the Parent Company participates.

Founded in 1996, Eurohold Bulgaria AD is a public joint-stock company, established pursuant to Article 122 of the Law on Public Offering of Securities and Article 261 of the Commercial Law.

Eurohold Bulgaria AD operates in Bulgaria, Netherlands, Romania, North Macedonia, Ukraine, Georgia and Greece. The company is the owner of a large number of subsidiary companies in the insurance, energy and financial-investment sectors.

The company was registered in the Sofia City Court under corporate file 14436/2006 and was formed through the merger of Eurohold AD registered under corporate file N^0 13770/1996 as per the registry of Sofia City Court, and Starcom Holding AD, registered under corporate file N^0 6333/1995 as per the registry of Sofia City Court. During 2023 the name of the Parent company has not been changed.

The governing bodies of the company are the General meeting of shareholders, the Supervisory Board /two-tier system/ and the Management Board comprising the following members as at 31.3.2024:

Supervisory Board:

Asen Milkov Christov, Bulgaria – Chairman; Dimitar Stoyanov Dimitrov, Bulgaria – Deputy Chairman; Radi Georgiev Georgiev, Bulgaria – Member; Kustaa Lauri Ayma, Finland – Independent Member; Ivaylo Krasimirov Angarski, Country: Bulgaria - Independent member; Louis Gabriel Roman, USA – Independent Member.

Management Board:

Kiril Ivanov Boshov, Bulgaria - Chairman, Executive Member; Asen Mintchev Mintchev, Bulgaria - Executive Member; Velislav Milkov Hristov, Bulgaria - Member; Razvan Stefan Lefter, Romania - Member.

As of 31.3.2024 Eurohold Bulgaria AD is represented and managed by Kiril Ivanov Boshov and Asen Minchev Minchev, Executive Directors, and Milena Milchova Guentcheva - Procurator, only jointly by the two executive directors or by one executive director and the procurator.

The Audit Committee supports the work of the Management board and plays the role of those charged with governance who monitor and supervise the Parent company's internal control, risk management and financial reporting system.

As of 31.3.2024, the Audit Committee of the Parent company comprises the following members: Ivan Georgiev Mankov, Bulgaria – Chairman; Dimitar Stoyanov Dimitrov, Bulgaria – Member; Rositsa Mihaylova Pencheva, Bulgaria – Member.



1.2. Structure of the economic group

Eurohold Bulgaria AD is controlled by Starcom AD, the ultimate parent company and a public company. The shares of Eurohold Bulgaria AD are traded on the Bulgarian and Warsaw Stock Exchanges.

The investment portfolio of Eurohold Bulgaria AD comprises of 3 economic sectors: energy, insurance and Asset management and brokerage.

Subsidiaries:

Energy segment

Company	% of participation in the share capital 31.3.2024	% of participation in the share capital 31.12.2023
ELECTROHOLD GREEN EOOD, Bulgaria*	100.00%	100.00%
Eastern European Electric Company II B.V., Netherlands	100.00%	100.00%
Indirect participation through Eastern European Electric Company II B.V:		
Eastern European Electric Company III B.V., Netherlands, owned by Eastern European Electric Company II B.V., The Netherlands	100.00%	100.00%
Eastern European Electric Company B.V. (EEEC B.V.), Netherlands, owned by Eastern European Electric Company III B.V. III, The Netherlands	100.00%	100.00%
Electrodistribution Grid West EAD and/or Electrorazpredelitelni mreji Zapad EAD, Bulgaria, owned by EEEC B.V., Netherlands	100.00%	100.00%
Electrohold ICT EAD, Bulgaria through Electrodistribution Grid West EAD	100.00%	100.00%
Electrohold Sales EAD, owned by EEEC B.V., Netherlands	100.00%	100.00%
Electrohold Bulgaria EOOD, Bulgaria owned by EEEC B.V., Netherlands	100.00%	100.00%
Electrohold EPC EOOD, Bulgaria through Electrohold Bulgaria		
EOOD	100.00%	100.00%
Electrohold Trade EAD, Bulgaria owned by EEEC B.V., Netherlands	100.00%	100.00%
Free Energy Project Oreshets EOOD, Bulgaria, owned by EEEC B.V., Netherlands	100.00%	100.00%
Bara Group EOOD, Bulgaria, owned by EEEC B.V., Netherlands	100.00%	100.00%

^{*} direct participation

Insurance segment

Company	% of participation in the share capital 31.3.2024	% of participation in the share capital 31.12.2023
Euroins Insurance Group AD (EIG AD) *	90.10%	90.10%
Indirect participation through EIG AD:		
Insurance Company Euroins AD, Bulgaria	98.63%	98.63%
Euroins Romania Asigurare-Reasigurare S.A., Romania – loss of control,		
Note 2.6.6 Loss of control over subsidiaries	98.57%	98.57%
Euroins Osiguruvanje AD, North Macedonia	93.36%	93.36%
Insurance Company Euroins Life EAD, Bulgaria	100.00%	100.00%
Euroins Ukraine PrAT, Ukraine	92.73%	92.73%
ECLAIM - Sole Proprietorship for Claims Settlement Services PC,		
Greece	100.00%	100.00%
Insurance Company Euroins Georgia AD, Georgia	50.04%	50.04%
Shardeni 2017 Ltd., Georgia - renting and operating own real estate	100.00%	100.00%
PHOENIX MGA SERVICES S.R.L., Romania – established on		
12.06.2023 – consulting services for insurance	100.00%	100.00%
European Travel Insurance PrAT, Ukraine	99.99%	99.99%
Insurance Company EIG Re EAD, Bulgaria – associate from 29.12.2023. Notes 29. Investment in associates and 38. Disposals and discontinued operations.	-	-

^{*} direct participation



Asset management and brokerage segment

		% of
	% of	participation in
	participation in	the share
	the share capital	capital
Company	31.3.2024	31.12.2023
Euro-finance AD, Bulgaria*	99.99%	99.99%

^{*}direct participation

2. MATERIAL ACCOUNTING POLICIES

2.1 Basis of preparation and statement of compliance with IFRS

These interim condensed consolidated financial statements have been prepared in accordance with IFRS adopted by the EU and in particular International Accounting Standard (IAS) 34 Interim Financial Reporting.

In preparing these interim consolidated financial statements, the same accounting policies, accounting techniques and calculation methods and basic assumptions have been applied as in the latest audited consolidated annual financial statements for 2023.

The interim condensed consolidated financial statements for the period ending 31 March 2024 should be read in conjunction with the audited consolidated annual financial statements for the year ended 31 December 2023, prepared in accordance with all International Financial Reporting Standards (IFRS) developed and published by the International Accounting Standards Board (IASB) and adopted by the European Union (IFRS adopted by the EU). For the purposes of paragraph 1 (8) of the Supplementary Provisions of the Accounting Act applicable in Bulgaria, the term "IFRS adopted by the EU" means International Accounting Standards (IAS) adopted in accordance with Regulation (EC) 1606/2002 of the European Parliament and the Council.

The interim condensed consolidated financial statements have been prepared in Bulgarian leva (BGN), which is the functional currency of the Group. All amounts are presented in thousand Bulgarian leva (BGN '000) (including the comparative information for 2022), unless otherwise stated.

The interim consolidated financial statements have been prepared in accordance with the going concern principle. As of the date of preparation of these interim condensed consolidated financial statements, management has made an assessment of the Group's ability to continue its activity as a going concern based on the available information for the foreseeable future. Following the review of the Group's operations, management expects that the Group has sufficient financial resources to continue its operations in the near future and continues to apply the going concern principle in the preparation of the consolidated financial statements.

2.2 New standards, interpretations and amendments effective 1 January 2024

There are no accounting pronouncements that have become effective from January 1, 2024, which have a significant impact on the Group's interim condensed consolidated financial statements.

Other Standards and amendments that are effective for the first time in 2024 (for entities with a 31 December 2024 year-end) and could be applicable to the Group are:

- o Classification of Liabilities as Current or Non-current (Amendments to IAS 1)
- o Non-current Liabilities with Covenants (Amendments to IAS 1)
- Lease Liability in a Sale and Leaseback (Amendments to IFRS 16)
- Supplier Finance Arrangements (Amendments to IAS 7 and IFRS 7)
- Lack of Exchangeability (Amendments to IAS 21)

Due to the scope of the economic activity of the Starcom Holding AD Group, to which Group Eurohold Bulgaria AD belongs, it is expected that the subsidiaries within the group to be subject to additional corporate tax in accordance with the changes in Bulgarian Corporate Income Tax Act, which are in force from 1 January 2024. The group is in the process of analyzing the new requirements issued by the Organization for Economic Co-operation and Development (OECD) and accepted by national governments. With the new rules in Corporate Income Tax Act introduces the following types of taxation:

- o Taxation with additional tax, and namely:
 - primary taxation with an additional tax on parent companies, and
 - secondary taxation with additional tax.
- o Taxation with national additional tax.



2.3 Consolidation

The Group's consolidated financial statements include those of the parent company and all of its subsidiaries as of 31 March 2024. Subsidiaries are all entities that are under the control of the parent company. Control exists when the parent is exposed to, or has rights to, variable returns from its interest in the investee and has the ability to influence those returns through its power over the investee.

All transactions and balances between Group companies are eliminated on consolidation, including unrealized gains and losses on transactions between Group companies. Where unrealized losses on intra-group asset sales are reversed on consolidation, the underlying asset is also tested for impairment from a group perspective. Amounts reported in the financial statements of subsidiaries have been adjusted where necessary to ensure consistency with the accounting policies adopted by the Group.

Profit or loss and other comprehensive income of subsidiaries acquired or disposed of during the year are recognized from the effective date of acquisition, or up to the effective date of disposal, as applicable.

Non-controlling interests, presented as part of equity, represent the portion of a subsidiary's profit and loss and net assets that is not held by the Group. The Group attributes total comprehensive income or loss of subsidiaries between the owners of the parent and the non-controlling interests based on their respective ownership interests.

When the Group ceases to have control of a subsidiary, any retained interest in the entity is remeasured to its fair value, with the change in carrying amount recognized in profit or loss. The fair value of any investment retained in the former subsidiary at the date of loss of control is considered fair value on initial recognition of a financial asset in accordance with IFRS 9 Financial Instruments or, where applicable, at cost on initial recognition of an investment in an associate or jointly controlled entity. In addition, any amounts recognized in other comprehensive income in respect of that subsidiary are reported on the same basis as would be necessary if the Group had directly disposed of the related assets or liabilities (eg reclassified to profit or loss or carried away directly in retained earnings in accordance with the requirements of the relevant IFRS).

The profit or loss on disposal is calculated as the difference between i) the aggregate of the fair value of the consideration received and the fair value of any retained interest and ii) the previous carrying amount of the assets including goodwill and liabilities of the subsidiary and any non-controlling interest.

2.4 Functional and reporting currency

Transactions in foreign currency are reported in the functional currency of the respective company by the Group at the official exchange rate as of the date of the transaction (announced fixing of the Bulgarian National Bank). Foreign exchange gains and losses arising from the settlement of these transactions and the revaluation of foreign currency positions at the end of the reporting period are recognized in profit or loss.

Non-monetary items that are measured in terms of historical cost in a foreign currency are translated using the exchange rates as at the dates of the transactions (not revalued). Non-monetary items measured at fair value in a foreign currency are translated at the exchange rate at the date that the fair value was determined.

The functional currency of the individual companies of the Group has not changed during the reporting period.

In the consolidated financial statements, all assets and liabilities are translated into Bulgarian levs (BGN) at the closing rate as of the date of the consolidated financial statements. Income and expenses are translated into the presentation currency of the Group at the average exchange rate for the reporting period. Foreign exchange differences lead to an increase or decrease in other comprehensive income and are recognized in the allowance for translation into equity. In case of disposal of a net investment in a foreign operation, the accumulated foreign exchange differences from restatements recognized in equity are reclassified to profit or loss and recognized as part of the gain or loss on the sale. Goodwill and adjustments related to the determination of fair values at the acquisition date are treated as assets and liabilities of the foreign enterprise and are translated into BGN at the closing rate.



2.5 Segment reporting

An operating segment is a component of the Group that engages in revenue-generating activities and costs, including income and expense, that relate to transactions with each other of the Group's other components.

For management purposes, the Group is organized into business units based on the products and services they provide and includes the following reportable segments:

Energy:

- Sales of electricity;
- Electricity transmission;
- Electricity generation;
- o Information, communication, technological and other services.

Insurance:

Insurance Services

Financial services:

Asset management and brokerage

2.6 Significant management judgements in applying accounting policies

Management's significant judgements in the implementation of the Group's accounting policies, which have the most material impact on the consolidated financial statements, are described below.

2.6.1 Deffered tax assets

The assessment of the probability of future taxable income for the use of deferred tax assets is based on the last approved estimate, adjusted for significant non-taxable income and expense, and specific restrictions on the transfer of unused tax losses or loans. If a reliable estimate of taxable income implies the probable use of a deferred tax asset, particularly in cases where the asset can be used without a time limit, the deferred tax asset is recognized as a whole. Recognition of deferred tax assets that are subject to certain legal or economic constraints or uncertainties is judged by the management on a case-by-case basis based on the specific facts and circumstances.

2.6.2 Revenue from contracts with customers

In recognizing revenue under contracts with customers, the management makes various judgments, estimates and assumptions that affect the reported revenue, expense, assets and liabilities under contracts.

The key judgments and assumptions that have a material impact on the amount and timing of revenue recognition from contracts with customers related to electricity trading are disclosed in details in the accounting policy are as follows:

- Determination of the moment in time of fulfillment of performance obligations in the sale of electricity, services provided in the field of electricity trade and in contracts for the construction of energy facilities - the Company has made an analysis and determined that control is transferred during of time.
- Method for approximate evaluation of the variable remuneration penalties for non-fulfillment of the obligations of any of the parties, including for quality performance by the Company.
- Assessment of a significant component of financing in case of deferred payment over one year in contracts for the construction of energy facilities.
- Considerations related to the principal versus agent relationship regarding the collection of access and transmission charges to the electricity distribution network and the "Obligations to the public" component - net presentation.



2.6.3 Useful lives of depreciable assets

Management reviews the useful lives of depreciable assets at the end of each reporting period. Management determines the useful life of the assets, which represents the expected period of use of the assets by the Group. The carrying values of the assets as of 31 March 2024 and 31 December 2023 are analyzed in *Notes 24. Property, plant and equipment and 25.Intangible assets.* The actual useful life may differ from the estimate due to technical and moral obsolescence, primarily of software products and computer equipment.

2.6.4 Uninvoiced energy

Revenue from the sale of electricity is recognized in the statement of profit or loss and other comprehensive income on a monthly basis for the period to which the consumption relates. Invoicing is based on a 1-month rolling billing of electrical energy and therefore makes an estimate of the unreported energy consumed at the end of the month. The difference in estimates for the periods is recognized as income or expense in the statement of profit or loss and other comprehensive income. This estimate is based on historical consumption information and trends. Due to the nature of the factors and assumptions involved in the methodology, estimates may differ from actual results. The amount of unbilled energy is adjusted upwards or downwards depending on seasonal fluctuations. Charged uninvoiced energy is recognized as assets under contracts with customers and presented in the statement of financial position as receivables from customers and suppliers. Assets recognized under contracts with customers are reclassified as a trade receivable when the right to remuneration becomes unconditional. The right to remuneration is considered unconditional if the only condition for payment of remuneration to become due is the expiry of a certain period of time.

As at 31.3.2024 the uninvoiced energy amounts to BGN 35 537 thousand (31.12.2023: BGN 77 188 thousand), net from credit impairment losses (*Note 23. Trade and other receivables*).

2.6.5 Process for determining the main assumptions related to the assessment of liabilities under insurance and reinsurance contracts

The assumption determination process is designed to calculate neutral estimates of the most likely or expected outcome of insurance events. The sources of information used for the assumptions are internally prepared using in-depth analyses that are conducted annually. Assumptions are reviewed for consistency with observed market prices or other published information. For assumptions, information for current trends is mostly used, and in cases where there is insufficient information to make a reliable assessment of claims progroess, more cautious assumptions are made.

Each claim is reviewed against the circumstances of the claims, information available from liquidation professionals and historical evidence of the amount of such damages. Damage estimates are reviewed regularly and updated as new information becomes available. Liabilities for incurred claims (LIC) are accrued based on current information available. The difficulties in determining differ between different lines of business depending on the insurance contracts, the complexity of the benefits, the volume and the significance of the benefits.

The primary method or combination of methods used varies by the year of occurrence of the insurance claim, the class of business and the observed historical development of the loss.

The assumptions made regarding the loss quotas in the future are based on historical loss information and the expected future development of the portfolio for the various types of insurance. There are reasons not to use historical information, which in turn affects the modification of methods. Such reasons could be:

- Changes in business processes that have an impact on the progress and recording of incurred and paid indemnities;
- Economic, legal, political and social trends (resulting in different than expected levels of inflation);
- Changes in the structure of the business;
- Random fluctuations, incl. the impact of material losses.

The amount of incurred but not reported (IBNR) claims is initially calculated on a gross basis and then a separate calculation is made to assess the reinsurers' share. The Group covers insurance risks through an excess loss insurance program for a small number of material losses to be covered by the reinsurer. The method used by the Group is based on historical data, gross expected amount of incurred but unclaimed claims and data on the reinsurance program to determine the amount of receivables from reinsurers.



2.6.6 Lack of control over subsidiries

Loss of control over the subsidiary Euroins Romania Asigurare-Reasigurare S.A.

Based on the available information, facts, and circumstances, the management of the Group has determined that as of 31 December 2022, in accordance with the requirements of IFRS 10 "Consolidated Financial Statements" and IAS 10 "Events after the Reporting Period," a loss of control over the subsidiary Euroins Romania Insurance - Reinsurance S.A. should be reported.

Loss of control over "Insurance Company EIG Re" EAD and transformation of the subsidiary into an investment in associate entity

Insurance Company EIG Re" EAD has been reported as an associate entity of the Group since, by the end of 2023, there has been an effective transfer of control over a part of its shares, specifically 59.94%.

2.7 Uncertainty of accoutnig estimates

In preparation of consolidated financial statements, management makes a number of assumptions, estimates and assumptions regarding the recognition and measurement of assets, liabilities, income and expenses.

Actual results may differ from management's assumptions, estimates and assumptions and in rare cases will be completely consistent with previously estimated results.

Information about the material assumptions, estimates and assumptions that have the most significant impact on the recognition and measurement of assets, liabilities, income and expenses is presented below.

Impairment of inventories

At the end of the reporting period, management reviews the available inventories – materials and goods to determine whether their net realizable value has fallen below their carrying amount. In this review as at 31 March 2024, the Group did not recognise impairment of inventories. (as of 31 December 2023 – no impairment) *Note 26. Inventory.*

Impairment of property, plant and equipment

In accordance with IAS 36, at the end of the reporting period, an estimate is made as to whether there is any indication that the value of an asset in property, plant and equipment is impaired. In the case of such indications, the recoverable amount of the asset is calculated and the impairment loss is determined.

As of 31 December 2023 and 31 December 2022, no impairment of property, plant and equipment was recorded. *Note 24.Property, plant and equipment and 25.Intangible assets.*

Actuarial assessments

In determining the present value of long-term employee retirement liabilities, calculations of certified actuaries based on mortality assumptions, staff turnover rates, future salary levels, and discount factors have been used, which assumptions have been judged by management to be reasonable and relevant for the Group.

Impairment of goodwill

The Group performs an impairment test of goodwill at least once a year. The recoverable amounts of the units that generate cash are determined based on the value in use or the fair value, net of the cost of the sale. In 2023, the Group has not reported a goodwill impairment loss.

During 2022 as a result of loss of control of the subsidiary Euroins Romania Asigurare-Reasigurare S.A., base din Romania, a goodwill of BGN 55 840 thousand has been written off. *Note 30.Goodwill*.



Impairment of cash and cash equivalents, loans and receivables

Cash and cash equivalents

The Group categorizes the banks in which it holds cash on the basis of their rating agencies (Moody's, Fitch, S & P, BCRA) and, depending on it, apply a different percentage for the expected credit losses for 12 months.

Loans receivables

The Group has loan receivables that are categorized depending on whether the borrower has a rating, and whether or not the receivables from such loans are overdue.

Litigation and claims

The Group's court and assignment receivables are categorized in Group 3, respectively as such, they are individually reviewed by the management and each such receivable is assigned an individual impairment.

Defined benefit obligations

Management evaluates once a year in cooperation with an independent actuary the obligation to pay defined benefits. The actual value of the obligation may differ from the preliminary estimate due to its uncertainty. The estimate of the defined benefit obligation is based on statistical indicators of inflation, health care costs and mortality. Another influencing factor is the Group's anticipated future salary increases. The discount factors are determined at the end of each year relative to the interest rates of high-quality corporate bonds that are denominated in the currency in which the defined benefits will be paid and that have a maturity corresponding approximately to the maturity of the relevant pension obligations. Estimation uncertainty exists with respect to actuarial assumptions, which can vary and have a significant effect on the value of defined benefit obligations and related costs.

Fair value of financial instruments

Management uses techniques to measure the fair value of financial instruments in the absence of quoted prices in an active market. Details of the assumptions used are presented in the notes on financial assets and liabilities. In applying valuation techniques, management uses the market data and assumptions that market participants would use when evaluating a financial instrument. When no applicable market data is available, management uses its best estimate of the assumptions that market participants would make. These estimates may differ from the actual prices that would have been determined in a fair market transaction between informed and willing parties at the end of the reporting period.

Estimates of future cash flows in relation to insurance and reinsurance contracts

In estimating future cash flows, the Group incorporates, in an unbiased manner, all reasonable and factually supported information that is available without undue cost or effort at the reporting date. This information includes both internal and external historical claims data, other expectations, updated to reflect current expectations of future events.

Cash flows for the acquisition of insurance and other costs that are incurred in the performance of contracts include both direct costs and allocations of fixed and variable overheads.

The Group allocates cash flows from insurance acquisitions to groups of contracts based on total premiums for each group, claims processing costs based on claims paid and administrative expenses based on total premiums for each group using a combination of different techniques.

The Group recognizes the liability for incurred claims on a group of contracts to the extent of the cash flows from servicing the insurance contracts related to incurred claims. Future cash flows are discounted.

Discount rates

The company uses risk-free yield curves of the countries in which it operates, analogous to the Solvency II guidelines, and uses the curves published by EIOPA without additional adjustments (including for liquidity).

Adjustments for non-financial risk

Adjustments for non-financial risk are determined to reflect the compensation the Group would require for assuming non-financial risk and its degree of risk aversion.

The adjustments for non-financial risk is determined by the cost of capital method for non-financial risks, according to the Solvency II model.



3. Revenue from energy business

	31.3.2024	31.3.2023
	BGN'000	BGN'000
Open market customers	245 545	389 637
Household consumers	278 819	255 310
Business consumers	31 779	66 211
Access fees	4 518	4 077
Revenue from services for research, repair and maintenance of electricity distribution network, and commercial metering devices	1 600	2 626
Revenue from information, communication, technological services	93	194
Revenue from the Power System Security Fund	243	84
Other revenue	8 031	8 655
	570 628	726 794

Changes in stock market prices have a major impact on reducing revenues in the energy sector. This trend is also reflected in the cost of purchasing electricity.

4. Expenses for energy business

	31.3.2024 <i>BGN'000</i>	31.3.2023 <i>BGN'000</i>
Costs for purchased electricity	(403 328)	(490 594)
Technological costs for electricity transmission	(36 593)	(64 970)
Balancing energy	(4 101)	(14 978)
Costs for transmission and access services	(740)	(478)
Other expenses	(21)	(22)
	(444 783)	(571 042)

5. Revenue from insurance business

	31.3.2024 <i>BGN'000</i>	31.3.2023 <i>BGN'000</i>
Contracts not measured under general model	37 797	43
Amounts relating to the changes in the LRC incl.	23 425	42
Expected cash flows - incurred claims and other directly attributable expenses recovery	18 574	43
CSM recognised for the services provided	4 851	(1)
Insurance acquisition cash flows recovery	14 372	1
Insurance revenue from contracts measured under the the premium allocation approach (PAA) – direct insuarance	79 794	104 737
	117 591	104 780



6. Expenses for insurance business

Parent company

	31.3.2024 <i>BGN'000</i>	31.3.2023 <i>BGN′000</i>
Incurred claims and other directly attributable expenses	(49 406)	(65 151)
Changes related to past service	272	(690)
Total incurred claims and insurance service expenses	(49 134)	(65 841)
Insurance acquisition cash flows	(33 111)	(38 729)
Administrative expenses	(7 891)	(16 593)
Total insurance service expenses	(41 002)	(55 322)
	(90 136)	(121 163)
7. Net result from reinsurance contracts held		
	31.3.2024 <i>BGN′000</i>	31.3.2023 <i>BGN'000</i>
Assigned cash flows for the acquisition of insurance and incurred damages, and changes in the liability for claims filed, recovered from		
reinsurers	6 074	(39 890)
Insurance revenue ceded to reinsurers	(24 725)	(37 984)
	(18 651)	(77 874)
	31.3.2024 <i>BGN′000</i>	31.3.2023 <i>BGN′000</i>
-	31.3.2024	31.3.2023
	6 216	16 166
Gain from impairment of financial assets Interest income using the effective interest method	1 917	1 053
Other investment income	100	63
Loss from impairment of financial assets	(180)	(610)
Other investment expenses	(100)	(188)
other investment expenses	8 053	16 484
9. Dividend income		
	31.3.2024 <i>BGN′000</i>	31.3.2023 <i>BGN′000</i>
Asset management and brokerage	2	4
	2	4
10. Other operating income		
	31.3.2024 <i>BGN'000</i>	31.3.2023 <i>BGN′000</i>
Energy business	14 056	6 546
Insurance business	-	2 987
Asset management and brokerage	58	

14

9 553

14 114



11.Profit/(Loss) from operations with financial instruments

	31.3.2024	31.3.2023
	BGN'000	BGN'000
Profit from operations with financial instruments	5 018	3 494
Loss from operations with financial instruments	(2 093)	(3 029)
	2 925	465

11.1 Profit from operations with financial instruments

	5 018	3 494
Parent company	-	63
Asset management and brokerage	2 164	3 142
Energy business	2 854	289
	31.3.2024 <i>BGN′000</i>	31.3.2023 <i>BGN′000</i>

11.2 Loss from operations with financial instruments

	(2 093)	(3 029)
Parent company	(1)	-
Asset management and brokerage	(2 086)	(2 635)
Energy business	(6)	(394)
	BGN'000	BGN'000
	31.3.2024	31.3.2023

12. Administrative expenses

	31.3.2024 <i>BGN'000</i>	31.3.2023 <i>BGN′000</i>
Expenses for materials (Note 12.1)	(3 248)	(2 795)
Hired services expenses (Note 12.2)	(12 453)	(14 367)
Employee benefits expenses (Note12.3)	(25 926)	(28 078)
Other administrative expenses (Note 12.4)	(953)	(694)
	(42 580)	(45 934)

12.1 Expenses for materials by segments

	31.3.2024 <i>BGN'000</i>	31.3.2023 <i>BGN'000</i>
Energy business	(3 224)	(2 770)
Insurance business	(6)	(9)
Asset management and brokerage	(15)	(11)
Parent company	(3)	(5)
	(3 248)	(2 795)



12.2 Hired services expenses by segments

	(750)	(848)
Parent company	(750)	(040)
Asset management and brokerage	(181)	(121)
Insurance business	(756)	(321)
Energy business	(10 766)	(13 077)
	31.3.2024 <i>BGN′000</i>	31.3.2023 <i>BGN′000</i>

12.3 Employee benefits expenses by segments

	(25 926)	(28 078)
Parent company	(264)	(230)
Asset management and brokerage	(307)	(286)
Insurance business	(1 002)	(267)
Energy business	(24 353)	(27 295)
	31.3.2024 <i>BGN'000</i>	31.3.2023 <i>BGN'000</i>

12.4 Other administrative expenses by segments

	31.3.2024 <i>BGN'000</i>	31.3.2023 <i>BGN′000</i>
Energy business	(809)	(431)
Insurance business	(6)	(123)
Asset management and brokerage	(78)	(69)
Parent company	(60)	(71)
	(953)	(694)

13. Reintegration / (expenses for) impairment of financial assets, net

	31.3.2024 <i>BGN′000</i>	31.3.2023 <i>BGN′000</i>
Accrued impairment loss on financial assets	(881)	(1 881)
Recovered impairment loss on financial assets	294	23
	(587)	(1 858)

13.1 Accrued impairment loss on financial assets by segments

	31.3.2024 <i>BGN'000</i>	31.3.2023 <i>BGN′000</i>
Energy business	(864)	(1 782)
Asset management and brokerage	(16)	(6)
Parent company	(1)	(93)
	(881)	(1 881)

Asset management and brokerage



13.2 Recovered impairment loss on financial assets by segments

	31.3.2024 <i>BGN'000</i>	31.3.2023 <i>BGN'000</i>
Asset management and brokerage	15	10
Parent company	279	13
• /	294	23
14. Other operating expenses		
	31.3.2024 <i>BGN′000</i>	31.3.2023 <i>BGN′000</i>
Energy business	(119)	(5 686)
Insurance business	(8 496)	-
	(8 615)	(5 686)
15. Depreciation expenses by segments.		
	31.3.2024 <i>BGN'000</i>	31.3.2023 <i>BGN′000</i>
Energy business incl.	(26 997)	(25 601)
Right of use assets	(1 619)	(1 262)
Insurance business incl.	(1 597)	(1 432)
Right of use assets	(1 262)	(723)
Asset management and brokerage incl.	(71)	(69)
Right of use assets	(57)	(55)
Parent company incl.	(51)	(56)
Right of use assets	(44)	(44)
	(28 716)	(27 158)
16. Finance income		
	31.3.2024	31.3.2023
<u> </u>	BGN'000	BGN'000
Interest income	861 861	808 808
	801	800
16.1 Interest income by segments		
	31.3.2024 <i>BGN'000</i>	31.3.2023 <i>BGN'000</i>
Energy business	686	665



17. Finance costs		
	31.3.2024 <i>BGN'000</i>	31.3.2023 <i>BGN′000</i>
Interest expenses on loans	(28 307)	(26 736)
Interest expenses – Right of use assets	(184)	(168)
Other finance costs	(2 701)	(484)
	(31 192)	(27 388)
		_
17.1 Interest expenses on loans by segments		
	31.3.2024	31.3.2023
	BGN'000	BGN'000
Energy business	(22 670)	(19 383)
Insurance business	(868)	(1 348)
Asset management and brokerage	(35)	(40)
Parent company	(4 734)	(5 965)
	(28 307)	(26 736)
17.2 Interest expenses – Right of use assets by segments		
	31.3.2024 <i>BGN'000</i>	31.3.2023 <i>BGN′000</i>
Energy business	(160)	(115)
Insurance business	(4)	(30)
Asset management and brokerage	(10)	(11)
Parent company	(10)	(12)
	(184)	(168)
17.3 Other finance costs by segments		
	31.3.2024 <i>BGN'000</i>	31.3.2023 <i>BGN′000</i>
Energy business	(153)	(232)
Insurance business	(2 530)	(194)
Parent company	(18)	(58)
	(2 701)	(484)
18. Net foreign exchange difference		
	31.3.2024	31.3.2023
	BGN'000	BGN'000
Gain on foreign exchange difference	1 149	2 238
Loss on foreign exchange difference	(974)	(2 304)
	175	(66)



18.1 Gain on foreign exchange difference by segments

	31.3.2024 <i>BGN′000</i>	31.3.2023 <i>BGN′000</i>
Insurance business	157	173
Asset management and brokerage	989	2 064
Parent company	3	1
	1 149	2 238
18.2 Loss on foreign exchange difference by segments		
	31.3.2024	31.3.2023
	BGN'000	BGN'000
Insurance business	(26)	(301)
Asset management and brokerage	(940)	(1 996)
Parent company	(8)	(7)
	(974)	(2 304)
19. Income tax expenses		
	31.3.2024	31.3.2023
	31.3.2024 BGN′000	31.3.2023 BGN′000
Current tax expense	(5 348)	(8 339)
Deferred tax income	874	110
	(4 474)	(8 229)
19.1 Income tax expenses by segments, net		
	31.3.2024	31.3.2023
	BGN'000	BGN'000
Energy business	(4 306)	(8 108)
Insurance business	(168)	(121)
	(4 474)	(8 229)
20. Cash and cash equivalents		
	24.2.2024	24.42.2022
	31.3.2024	31.12.2023 <i>BGN′000</i>
	BGN′000	DON OOO
Cash in hand	599	1 121
Cash in hand Deposits up to 3 months		
	599	1 121
Deposits up to 3 months	599 295 579	1 121 223 983
Deposits up to 3 months Restricted cash	599 295 579 328	1 121 223 983 343



20.1 Cash and cash equivalents by segments

	31.3.2024 <i>BGN'000</i>	31.12.2023 <i>BGN'000</i>
Energy business	270 793	203 707
Insurance business	23 332	18 567
Asset management and brokerage	2 776	4 412
Parent company	89	93
	296 990	226 779

21. Fixed-term deposits at banks by segments

	30 147	30 505
Expected credit loss	(278)	(282)
Insurance business	30 425	30 787
	BGN'000	BGN'000
	31.3.2024	31.12.2023

22. Insurance contract assets, reinsurance contract assets held and issued

	31.3.2024	31.12.2023
	BGN'000	BGN'000
Assets for remaining coverage for reinsurance contracts held	47 686	37 456
Assets for reported claims for reinsurance contracts held	157 753	162 579
Other reinsurance contract assets held	-	935
Total reinsurance contract assets held	205 439	200 970
Other reinsurance contract assets issued	9 273	9 273
Insurance contract assets	326	248
	215 038	210 491

23. Trade and other receivables

	31.3.2024	31.12.2023
	BGN'000	BGN'000
Non-current trade receivables (<i>Note 23.1</i>)	6 859	6 992
Current trade receivables (Note 23.2)	324 501	382 459
Other receivables (Note 23.3)	56 563	71 953
	387 923	461 404

23.1 Non-current trade receivables by segments

	6 859	6 992
Asset management and brokerage	29	28
Insurance business	6 830	6 964
	BGN'000	BGN'000
	31.3.2024	31.12.2023



23.2 Current trade receivables

	31.3.2024	31.12.2023
	BGN'000	BGN'000
Trade receivables incl. (Note 23.2.1)	291 055	343 802
Impairment (Note 23.2.1)	(69 882)	(68 810)
Advances paid (Note 23.2.2)	103 328	107 467
	324 501	382 459

23.2.1 Trade receivables by segments

	31.3.2024	31.12.2023
	BGN'000	BGN'000
Energy business	274 675	330 930
Impairment	(69 369)	(68 294)
Insurance business	15 062	11 398
Asset management and brokerage	1	
Parent company	1 317	1 474
_Impairment	(513)	(516)
	221 173	274 992

23.2.2 Advances paid by segments

	103 328	107 467
Insurance business	2 943	8 628
Energy business	100 385	98 839
	BGN'000	BGN'000
	31.3.2024	31.12.2023

23.3 Other receivables

	31.3.2024	31.12.2023
	BGN'000	BGN'000
Energy business	35 338	47 330
Impairment	(12 117)	(12 178)
Insurance business	28 355	23 415
Impairment	(5 059)	(4 672)
Asset management and brokerage	-	147
Parent company	5	5
Impairment	-	
Prepaid expenses (Note 23.3.1.)	6 119	6 169
Court and awarded receivables (Note 23.3.2.)	41 985	41 932
Impairment	(38 247)	(38 156)
Tax receivables (Note 23.3.3.)	184	7 961
	56 563	71 953



23.3.1 Prepaid expenses by segments

	31.3.2024	31.12.2023
	BGN′000	BGN'000
Energy business	5 535	5 701
Insurance business	471	355
Parent company	113	113
	6 119	6 169
23.3.2 Court and awarded receivables by segments		
	31.3.2024	31.12.2023
	BGN'000	BGN'000
Energy business	41 985	41 932
Impairment	(38 247)	(38 156)
	3 738	3 776
23.3.3 Tax receivables by segments		
	31.3.2024	31.12.2023
	BGN'000	BGN'000
Energy business	60	7 929
Insurance business	107	32
Parent company	17	
	184	7 961
24. Property, plant and equipment	31.3.2024	31.12.2023
Lond and buildings	BGN'000	BGN'000
Land and buildings	106 838	107 621 20 312
Land and buildings – rights of use Machinery and equipment	19 580 689 416	
Machinery and equipment – rights of use	6 141	695 824
Vehicles	7 168	26 7 563
Vehicles – rights of use	2 870	2 924
Furniture and fittings and other assets	2 120	2 111
Assets under construction	55 362	33 446
About diddi construction		
	889 495	869 827

In the first quarters of 2024 and 2023, the Group has not recognized any impairment losses on property, plant, and equipment. This is because, based on the impairment review conducted, the Group's management did not find any indicators suggesting that the carrying amount of these assets exceeds their recoverable amount.



24.1 Land and buildings by segments

24.1 Land and buildings by segments		
	31.3.2024	31.12.2023
	BGN'000	BGN'000
Energy business	103 243	104 080
Insurance business	3 595	3 541
	106 838	107 621
24.2 Land and buildings by segments – Rights of use		
	31.3.2024	31.12.2023
	BGN'000	BGN'000
Energy business	7 232	7 677
Insurance business	10 684	10 891
Asset management and brokerage	757	793
Parent company	907	951
	19 580	20 312
24.3 Machinery and equipment by segments		
, , , , , ,		
	31.3.2024	31.12.2023
	BGN'000	BGN'000
Energy business	687 839	694 257
Insurance business	1 577	1 567
	689 416	695 824
24.4 Machinery and equipment by segments – Rights of use		
	31.3.2024	31.12.2023
	BGN'000	BGN'000
Energy business	6 141	26
	6 141	26
24.5 Vehicles by segments		
	31.3.2024	31.12.2023
	BGN'000	BGN'000
Energy business	6 770	7 195
Insurance business	322	287
Parent company	76	81
	7 168	7 563
	-	



24.6 Vehicles by segments - rights of use

	31.3.2024	31.12.2023
	BGN'000	BGN'000
Energy business	1 975	2 120
Insurance business	649	671
Parent company	246	133
	2 870	2 924

24.7 Furniture and fittings and other assets by segments

	31.3.2024	31.12.2023
	31.3.2024	31.12.2023
	BGN'000	BGN'000
Energy business	1 735	1 837
Insurance business	354	239
Asset management and brokerage	17	19
Parent company	14	16
	2 120	2 111

24.8 Assets under construction by segments

	55 362	33 446
Insurance business	14	15
Energy business	55 348	33 431
	BGN'000	BGN'000
	31.3.2024	31.12.2023

25. Intangible assets

	31.3.202	4 31.12.2023
	BGN'00	0 BGN'000
Property rights	42 78	43 785
Software	10 64	5 11 162
Other	38 04	38 969
	91 47	93 916

The group conducts an impairment review of intangible assets annually. In the most recent review as of 31 December 2023, no indicators were found suggesting that the carrying amount of intangible assets exceeds their recoverable amount, and therefore, no impairment loss has been recognized in the consolidated financial statements.

25.1 Intangible assets by segments

Energy business 88 150 90 Insurance business 3 178 3		91 472	93 916
BGN'000 BGN' Energy business 88 150 90	Asset management and brokerage	144	125
BGN'000 BGN'	Insurance business	3 178	3 169
	Energy business	88 150	90 622
31.3.2024 31.12.2		BGN'000	BGN'000
		31.3.2024	31.12.2023



26. Inventories by segments

	27 241	23 975
Insurance business	213	185
Energy business	27 028	23 790
	BGN'000	BGN'000
	31.3.2024	31.12.2023

At the end of the year, management reviews the available inventory—materials and goods—to determine if there are any items for which the net realizable value is lower than their carrying amount. In the first quarter of 2024, no impairment expenses for inventory have been recognized.

27. Financial assets by segments

	31.3.2024	31.12.2023
	BGN'000	BGN'000
Government bonds measured at FVTPL, incl.:	21 350	26 002
Insurance business	20 386	25 046
Asset management and brokerage	964	956
Total government bonds:	21 350	26 002
Corporate bonds measured at FVTPL, incl.:	156 465	108 207
Energy business	45 861	36 464
Insurance business	108 927	70 389
Asset management and brokerage	1 670	1 347
Parent company	7	7
Total corporate bonds:	156 465	108 207
Capital investments measured at FVTPL, incl.:	232 312	230 584
Energy business	8 396	8 114
Insurance business	215 284	215 271
Asset management and brokerage	8 632	7 199
Parent company	9	9
Impairment	(9)	(9)
Total capital investments:	232 312	230 584
Other financial assets measured at amortised cost, incl.:	55 774	54 883
Energy business	45 575	44 671
Insurance business	1 385	1 639
Impairment	(119)	(115)
Asset management and brokerage	9 010	8 798
Impairment	(77)	(110)
Total other financial assets:	55 774	54 883
	465 901	419 676



28. Deferred tax assets and liabilities

	31.3.2024 <i>BGN′000</i>	31.12.2023 <i>BGN′000</i>
	DON 000	DGN 000
Energy business	8 078	8 078
Insurance business	810	824
Asset management and brokerage	6	6
Deferred tax assets	8 894	8 908
		_
Energy business	(17 143)	(18 081)
Deferred tax liabilities	(17 143)	(18 081)

29. Investments reported using the equity method

	31.3.2024	31.12.2023
	BGN'000	BGN'000
Insurance business – IC EIG RE EAD	13 180	12 657
	13 180	12 657

29.1 Loss of control over 59.94% of EIG Re AD in 2023 and its reclassification as an associate company.

The investment in the insurance business represents an associated participation in 'EIG Re' EAD, located in Sofia, Bulgaria, with a registered capital of BGN 12 500 thousand. The company is licensed to conduct general insurance activities, as per Decision No. 100/20.11.2000 of the National Insurance Board, and is a member of both the Association of Bulgarian Insurers and the National Bureau of Bulgarian Automobile Insurers.

At the end of 2023, the Group transferred its control, as defined by IFRS 10 'Consolidated Financial Statements', over 'EIG Re' EAD to third parties and reclassified its investment in the company from subsidiary to associate. (*Note 38.1 Disposals and discontinued operations* in 2023). Shares amounting to 9.99% were sold to six entities.

The financial effect from the deal is presented below:

The financial effect from the deal is presented below:		
		BGN'000
1. Fair value of consideration		25 099
2. Cost of retained interest (40,06%)		18 938
3. Equity method 31.12.2023 (net assets)		(31 595)
4. Group financial result (1-2)		6 161
Summary of the statement of financial position	31.3.2024 <i>BGN′000</i>	31.12.2023 <i>BGN′000</i>
Total assets	309 902	307 541
Total liabilities	277 001	275 946
Net assets	32 901	31 595
Equition of book value Net assets at January 01		-
Movement during the period	1 306	31 595
Net assets	32 901	31 595
Share %	40.06%	40.06%
Share BGN thousands acc.to Equity method	13 180	12 657



30. Goodwill

	31.3.2024	31.12.2023
	BGN'000	BGN'000
Euroins Insurance Group AD	111 763	111 763
Euro-Finance AD	2 620	2 620
Electrohold Trade EAD	2 500	2 500
	116 883	116 883

The Group's management conducts an impairment test for the goodwill related to the aforementioned subsidiaries, employing external appraisers for this purpose. The valuations are in accordance with generally accepted international valuation standards. The test assumes that each individual company is considered a 'cash-generating unit' (CGU). Financial budgets, as well as other medium-term and long-term plans and intentions for the development and restructuring of activities within the Group, are used as the basis for cash flow forecasts (before taxes). The recoverable amount of each cash-generating unit is determined based on 'value in use.' Key assumptions used in the calculations are specifically defined for each company holding goodwill, treated as a separate cash-generating unit, and are tailored to its business environment and risks.

The result of the most recent test as of 31 December 2023, shows that the recoverable amount exceeds the carrying amount of the goodwill and there are no indications of impairment.

31. Subordinated debt instruments

	31.3.2024	31.12.2023
	BGN'000	BGN'000
Subordinated debt instruments – loan received	75 270	55 265
Insurance business	74 879	54 879
Parent company	391	386
	75 270	55 265

31.1 Insurance business

Subordinated debts of the insurance business as of 31 March 2024 include:

- Subordinated debt to Starkom Holding AD, concluded on 25 March 2024, in the amount of BGN 10 million, with an annual interest rate of 5% and a repayment term of no less than 5 years from the disbursement of the loan under the agreement. The loan is unsecured.
- Subordinated debt to Starkom Holding AD, concluded on 26 March 2024, in the amount of BGN 10 million, with an annual interest rate of 5% and a repayment term of no less than 5 years from the disbursement of the loan under the agreement. The loan is unsecured.
- Subordinated debt to Starcom Holding AD in the amount of BGN 14 879 thousand (31.12.2023 BGN 14 879 thousand). The debt to Starcom Holding AD has a limit of EUR 12.6 million, an interest rate of 6% and a repayment term no earlier than 5 years from the date of crediting of the last tranche under the granted loan.
- Subordinated debt to Starcom Holding AD, concluded on 18 February 18 2023 in the amount of BGN 15 million, annual interest rate 5% and repayment term no earlier than 5 years from the granting of the loan under the contract. The loan is unsecured. (31.12.2023μ – EUR 15 mln)
- Subordinated debt to Starcom Finance EAD in the amount of BGN 25 000 thousand. In June 2022, an agreement was signed to receive a cash loan in the form of a subordinated term debt in the amount of BGN 25 million from Starcom Finance AD, a wholly owned subsidiary a company of Starcom Holding AD, with an annual interest rate of 6%, maturity date 28 June 2032. The funds were provided at the end of September 2022 (31.12.2023 BGN 25 000 thousand).

31.2 Parent company

The subordinated debt has no fixed maturity and the lender - Starcom Holding AD cannot demand its repayment, regardless of whether there is a case of default under the agreement. Eurohold Bulgaria AD has the right (but is not obliged) to pay amounts from the loan principal corresponding to each consecutively received tranche after the expiration of 5 (five) years from the date of receipt of the respective tranche. Early repayment of the principal of the subordinated debt is not allowed, except in cases of liquidation or bankruptcy, after payment of the amounts due to all privileged creditors, as well as to all other unsecured



creditors. The interest due is in the amount of 5% (five percent) on an annual basis on the attracted sums of money for the period of their actual use.

32. Bank and non-bank loans by segments

	31.3.2024	31.12.2023
	BGN'000	BGN'000
Energy business	991 067	982 054
Insurance business	269	252
Parent company	51 250	51 737
	1 042 586	1 034 043

32.1 Bank and non-bank loans by segments - noncurrent

	31.12.2023 <i>BGN'000</i>	31.12.2023 <i>BGN′000</i>
Energy business, incl.	790 417	780 886
Bank loans	547 603	546 181
Loans from non-bank financial institutions	242 814	234 705
Parent company, incl.:	17 733	21 271
Bank loans	17 733	21 271
	808 150	802 157

32.2 Bank and non-bank loans by segments - current

	31.3.2024 <i>BGN'000</i>	31.12.2023 <i>BGN′000</i>
Energy business, incl.	200 650	201 168
Bank loans	200 650	201 168
Loans from non-bank financial institutions	-	_
Insurance business, incl.	269	252
Bank loans	269	252
Parent company, incl.:	33 517	30 466
Bank loans	33 517	30 466
	234 436	231 886



32.3 Information on liabilities to banking and non-banking financial institutions

BGN'000	Limit	Original currency	Interest rate	Maturity	31.3.2024	31.3.2024 Incl.Principal	31.12.2023	31.12.2023 Incl.Principal
Insurance business								
Bank creditor 1	400	GEL	13%	13.1.2023	269	269	252	252
Energy business								
Syndicated loan	360 000	EUR	6M EURIBOR+ 3.00 %	21.06.2026	714 357	704 099	703 326	704 099
Creditor 1	113 990	EUR	13%	26.01.2027	242 814	228 916	234 671	228 916
Bank creditor 2	116 000	EUR	6M EURIBOR+ 1. 80%	30.04.2027	33 896	33 071	33 403	33 071
Bank creditor 3	4 380	BGN	2.20% + Average Deposit Index	30.04.2024	-	-	10 627	10 620
Bank creditor 3	43 031	BGN	2.20% + Average Deposit Index	30.04.2024	-	-	27	_
Parent company								
Bank creditor 4	10 000	EUR	6 0%+ 3m EURIBOR	18.03.2025	8 246	7 530	8 058	7 530
Bank creditor 4	7 000	EUR	5,0 %+ 3m EURIBOR	28.01.2029	13 283	12 111	13 011	12 111
Bank creditor 5	40 000	EUR	8,75+ 3m EURIBOR	11.06.2025	29 721	29 503	30 668	29 503
				TOTAL:	1 042 586	1 015 499	1 034 043	1 026 102



33. Bond liabilities by segments

	31.3.2024	31.12.2023
	BGN'000	BGN'000
Parent company, incl.:	222 597	217 588
Non-current	217 367	216 264
Current	5 230	1 324
	222 597	217 588

33.1 Information on bond issues

	Coupon	Original currency	Maturity	31.3.2024 Book value* BGN'000	31.3.2024 Nominal in'000 original curr.	31.12.2023 Book value* BGN'000	31.12.2023 Nominal in'000 original curr.
Parent company							
EMTN Programme with							
ISIN XS1731768302	6.50%	EUR	12.2022	87 261	70 000	85 902	70 000
EMTN Programme with							
ISIN: XS1542984288	8.00%	EUR	12.2026	19 956	10 000	19 567	10 000
Corporate bonds with							
ISIN:BG2100013205	3.25%	EUR	11.2027	59 331	30 000	56 895	30 000
Corporate bonds with							
ISIN:BG2100002224	3.25%	EUR	3.2029	56 049	40 000	55 224	40 000
			TOTAL:	222 597	150 000	217 588	150 000

^{*} Presented net of own bonds held in the Group.

Parent company

Information about the terms of the EMTN programs is publicly available on the Irish Stock Exchange Bonds page.

The EMTN with ISIN XS1731768302 is an extended EMTN program with a maturity date of 7 June 2026, a fixed interest rate of 6.5% (six and a half percent) per annum, and an interest payment frequency of once a year. At the end of 2022, the Parent Group received consent to extend the maturity date of the European Medium Term Bonds issued under the European Medium Term Bond Program (EMTN Programme) by 42 months, with the bonds admitted to trading on the Irish Stock Exchange.

The EMTN with ISIN XS1542984288 has a maturity date of 29 December 2026, a fixed interest rate of 8.0% (eight percent) per annum, and an interest payment frequency of once a year in arrears.

The bond with ISIN: BG2100013205 in the amount of EUR 30 000,000 was registered by Central Depository AD on 26 November 2020. The issue is the second in a row of ordinary, registered, dematerialized, interest-bearing, secured, non-convertible, freely transferable bonds under the terms of primary private placement within the meaning of Art. 205, para. 2 of the CA. The nominal and issue value of each bond is EUR 1 000 (thousand). The maturity date of the issue is 26 November 2027, and the principal is repaid once at maturity. The interest payments are every six months, starting from the date of registration of the issue (26 November 2020), at a fixed nominal interest rate - 3.25% on an annual basis. The debenture loan is secured by an insurance contract "Debenture loan" concluded between the issuer Eurohold Bulgaria AD, as an insurer and ZD Euroins AD as an insurer. The trustee of the bondholders in the issue is Ever Financial House AD.

The bond with ISIN:BG2100002224 in the value of EUR 40 000 000 was registered by the Central Depository AD on 8.3.2022. The issue is the third in a row of ordinary registered non-current interest-bearing secured non-convertible freely transferable bonds under the conditions of primary private (non-public) placement within the meaning of Art. 205 para. 2 of the CA. The nominal and issue value of each bond is 1,000 (one thousand) EUR. The maturity date of the issue is 8 March 2029, with the principal being repaid once upon maturity. Interest payments are made every six months from the date of issue registration (8 March 2022) at a fixed nominal interest rate of 3.25% per annum. The bond loan is secured by an insurance contract "Bond Loan" concluded between the issuer Eurohold Bulgaria AD as insurer and ZD Euroins AD as insurer. Trustee of the bondholders under the issue is "TBI Bank" EAD.



34. Trade and other liabilities

34. Trade and other liabilities		
	31.3.2024 <i>BGN'000</i>	31.12.2023 <i>BGN'000</i>
Non-current trade and other liabilities (<i>Note 34.1</i>)	139 343	132 928
Current trade liabilities (Note 34.2)	154 815	192 461
Current other liabilities(Note 34.3)	225 463	221 010
Lease liabilities (Note 34.4)	30 463	25 034
	550 084	571 433
34.1 Non-current trade and other liabilities		
	31.3.2024	31.12.2023
	BGN'000	BGN'000
Other non-current liabilities (Note 34.1.1)	97 404	92 722
Employee retirement benefit obligations (Note 34.1.2)	20 802	20 802
Deferred income (Note 34.1.3)	21 137	19 404
	139 343	132 928
	31.3.2024	31.12.2023
	BGN'000	BGN'000
Energy business	225	89
Insurance business	38 471	33 925
Parent company	58 708	58 708
	97 404	92 722
34.1.2 Employee retirement benefit obligations by segments		
	31.3.2024	31.12.2023
	BGN'000	BGN'000
Energy business	20 802	20 802
	20 802	20 802
34.1.3 Deferred income by segments – non-current		
	31.3.2024	31.12.2023
	BGN'000	BGN'000
Energy business	21 137	19 404

19 404

21 137



34.2 Current trade liabilities by segments

34.2 Current trade liabilities by segments		
	31.3.2024 <i>BGN'000</i>	31.12.2023 <i>BGN′000</i>
Energy business	141 090	180 981
Insurance business	-	63
Asset management and brokerage	3	50
Parent company	13 722	11 367
	154 815	192 461
34.3 Current other liabilities		
	31.3.2024 <i>BGN'000</i>	31.12.2023 <i>BGN'000</i>
Provisions (Note 34.3.1)	38 192	43 637
Tax liabilities (Note 34.3.2)	25 825	16 555
Payables to employees (Note 34.3.3)	29 643	41 343
Deffered income (Note 34.3.4)	11 157	7 875
Social-security liabilities (Note 34.2.5)	6 169	7 639
Other current liabilities (Note 34.3.6)	114 477	103 961
	225 463	221 010
34.3.1 Provisions by segment Energy business	31.12.2023 <i>BGN'000</i> 34 991	31.12.2023 <i>BGN'000</i> 41 744
Insurance business	3 201	1 893
	38 192	43 637
34.3.2 Tax liabilities by segments		
	31.3.2024 <i>BGN'000</i>	31.12.2023 <i>BGN′000</i>
Energy business	17 428	5 289
Insurance business	7 678	9 533
Asset management and brokerage	58	58
Parent company	661	1 675
	25 825	16 555
34.3.3 Payables to employees by segment		
	31.3.2024 <i>BGN′000</i>	31.12.2023 <i>BGN'000</i>
Energy business	25 478	36 277
Insurance business	4 054	4 926
Asset management and brokerage	6	9
Parent company	105	131

41 343

29 643



34.3.4 Deferred current income by segments

DGN 000 DGN 00
BGN'000 BGN'00

34.3.5 Social-security liabilities by segments

	31.3.2024 <i>BGN'000</i>	31.12.2023 <i>BGN'000</i>
Energy business	5 472	6 270
Insurance business	674	1 330
Parent company	23	39
	6 169	7 639

34.3.6 Other current liabilities by segments

	31.3.2024 <i>BGN′000</i>	31.12.2023 <i>BGN′000</i>
Energy business	17 299	14 081
Insurance business	49 574	45 096
Asset management and brokerage	421	244
Parent company	47 183	44 540
	114 477	103 961

The most material amounts of other current liabilities in the energy business represent cash guarantees from clients related to energy sale contracts and serve as security for their obligations to the Group. The most significant amounts in the insurance segment and Parent Company are liabilities to related parties. (Note~40).

34.4 Lease liabilities - Rights of use by segments

	31.3.2024	31.12.2023
	BGN'000	BGN'000
Energy business incl.	16 412	10 843
Non-current	12 724	5 722
Current	3 688	5 121
Insurance business incl.	11 908	11 994
Non-current	9 797	8 675
Current	2 111	3 319
Asset management and brokerage incl.	1 075	1 011
Non-current	885	836
Current	190	175
Parent company incl.	1 068	1 186
Non-current	867	917
Current	201	269
	30 463	25 34



35. Insurance contracts liabilities

	31.3.2024	31.12.2023
	BGN'000	BGN'000
Insurance contracts liabilities, incl:	445 493	436 976
Liability for claims made	352 052	346 637
Liability for remaining coverage	93 441	90 339
Other insurance contracts liabilities issued	1 825	1 137
Total insurance contracts liabilities issued	447 318	438 113
Reinsurance contracts liabilities held	6 348	6 148
Other reinsurance contracts liabilities	10 497	9 260
Total reinsurance contracts liabilities held	16 845	15 408
Total insurance contracts liabilities	464 163	453 521

36. Share capital

	31.3.2024 Numbers of shares	31.12.2023 Numbers of shares
Issued shares	260 500 000	260 500 000
Treasury shares	(77 277)	(77 277)
Number of shares with voting rights	260 422 723	260 422 723

The registered share capital of Eurohold Bulgaria AD consists of 260,500,000 ordinary shares with a nominal value of BGN 1 per share. All shares have the right to receive a dividend and a liquidation share and represent one vote at the general meeting of the Company's shareholders.

As of 31.3.2024, 77 227 numbers of voting shares of Eurohold Bulgaria AD are held by companies in the (as of 31.12.2023 – 77 227 voting shares).

Shareholders	%	Voting rights	Par value BGN
Starcom Holding AD	50.08%	130 454 157	130 454 157
KJK Fund II SICAV-SIF - Balkan Discovery Boston Management and Research, through the following funds managed by it, namely: Global Opportunities Portfolio, Global Macro Portfolio, Global Macro Absolute Return Advantage Portfolio, Global Macro Capital Opportunities Portfolio.	10.79%	28 116 873 22 144 922	28 116 873 22 144 922
SLS Holding AD PENSION ASSURANCE COMPANY-FUTURE through the following funds managed by him: UPF-Future PPF-Future	7.58%	19 757 375	19 757 375
DPF-Future	5.30%	13 794 398	13 794 398
Other legal entities	16.01%	41 707 218	41 707 218
Other individuals	1.74%	4 525 057	4 525 057
Total:	100.00%	260 500 000	260 500 000



DCNIOOO

37. Acquisitions

37.1 Acquisitions in 2024

No acquired companies or business combinations in the first quarter of 2024.

37.2 Acquisitions in 2023 - Insurance business

In 2023 The Group acquired two companies through its subsidiary EIG AD:

- o Phoenix MGA Services S.R.L., Romania
- o Shardeni 2017 Ltd., Georgia

37.1.1 PHOENIX MGA SERVICES S.R.L. was established on 12.6.2023 with headquarter in Romania, Bucharest, sector 1, Aviation Popisteanu St. No. 54A, Expo Business Park, building 2, floor 3/301 with the main activity of business and management consulting. PHOENIX MGA SERVICES S.R.L. is wholly owned by EIG AD, Bulgaria, a subsidiary of Eurohold Bulgaria AD. The share capital is in the amount of RON 100 thousand or BGN 39 thousand.

37.1.2 In February 2023, a company in Georgia, **Shardeni 2017 Ltd.**, was acquired through a purchase and sale agreement. Its main activity is the leasing and operation of its own real estate properties. The company is headquartered in Tbilisi, Georgia, in the Krtsanisi district, at 17 Shardeni Street. The total acquisition price amounts to USD 650 000 and represents the purchase price, which was settled through a non-cash transaction.

38. Disposals and discontinued operations

38.1 Disposals and discontinued operations in 2024

No disposals or discontinued operations in the first quarter of 2024.

38.2 Disposals and discontinued operations in 2023 - Insurance business

At the end of 2023, the Group transfers its control, as defined by IFRS 10 'Consolidated Financial Statements, over 'EIG Re' AD to third parties and reclassifies 59.94% of its interest in the company from a subsidiary to an associate. See also *Note 29. Investment accounted for using the equity method.*

The effect of the sale is presented below:

	DGN UUU
1.Fair value of consideration received	25 099
2.Cost of retained interest (40,06%)	18 938
3.Net assets as at 31.12.2023	(31 595)
4.Group result (1-2)	6 161

Profit/(loss) for the year from discontinued operations in 2023 and the prior period, related to IC EIG Re EAD is:

Profit for the year from discontinued operations	125 757
Eliminations at the Eurohold Bulgaria AD level, net	298
Profit for the year	125 459
Result from the sale due to loss of control	6 161
Eliminations at the insurance business level, net	101 987
Profit for the year	<u> </u>
Income tax expense	(1 386)
Profit before tax	18 697
Other operating income/(expenses), net	(18 522)
Net investment income	3 457
Insurance service result	33 762
Insurance service expenses	(431 316)
Insurance revenue	519 420
	BGN'000
	2023



38.3 Cash flows from discontinued operations

	2023
	BGN'000
Operating activity	77 723
Investment activity	(77 980)
Financial activity	(114)
TOTAL CASH FLOWS FROM DISCONTINUED OPERATIONS	(371)

39. Contingent liabilities and commitments, provisions for court cases

39.1 Litigation

As of 31.3.2024 no significant lawsuits have been filed against Eurohold Bulgaria AD.

In May 2024, Eurohold Bulgaria AD and Euroins Insurance Group AD officially filed an international arbitration case against the Government of Romania at the International Center for Settlement of Investment Disputes (ICSID) in Washington. The claim is worth more than EUR 500 million.

The companies in the Energy segment are involved in a number of legal disputes and proceedings, but these are not significant for the Group. Detailed information is available in the audited annual consolidated financial statements statemens as of 31.12.2023.

39.2 Guarantees and guarantees provided

(1) Eurohold Bulgaria AD is a co-debtor/guarantor for loans received from banking/financial institutions as follows:

101101131										
							Maturity (EUR'000)		
	Amount in	Amount in	Amount in EUR'000 as	Amount in BGN'000 as						
	EUR'000 as	BGN'000 as	of	of						After
Business	of 31.3.2024	of 31.3.2024	31.12.2023	31.12.2023	2024	2025	2026	2027	2028	2028
Ultimate parent company										
Bank loans for investment purposes	5 000	9 779	5 000	9 779	5 000	-	-	-	-	-
Bank loans for investment purposes	4 200	8 214	4 200	8 214	-	-	-	4 200	-	-
Leasing business										
Working capital facilities - related parties 30.6.2022	18 393	35 974	18 519	36 220	6 987	5 525	3 596	1 625	613	47
Automotive business										
Working capital facilities - related parties 30.6.2022	5 307	10 380	5 167	10 106	2 716	557	557	557	557	363
TOTAL:	32 900	64 347	32 886	64 319	14 703	6 082	4 153	6 382	1 170	410

(2) The Group is a guarantor under issued bank guarantees, as follows:

	Amount in	Amount in	Amount in	Amount in	
	EUR'000 as of	BGN'000 as of	EUR'000 as of	BGN'000 as of	Maturity
Business	31.3.2024	31.3.2024	31.12.2023	31.12.2023	(EUR'000)
Automotive business (related parties 30.6.2022)	2 050	4 009	2 050	4 009	2026
Automotive business (related parties 30.6.2022)	1 662	3 251	1 662	3 251	2024
TOTAL:	3 712	7 260	3 712	7 260	

(3) In connection with the participation of IC Euroins AD through its branch in the Hellenic Republic in the so-called friendly settlement agreement between the insurers that offer compulsory motor third party liability insurance on the territory of the Hellenic Republic, a bank guarantee has been established in favor of the Greek Association of Insurers. As at December 31, 2023 the bank guarantee is amounting to EUR 243 thousand (BGN 475 thousand) and the funds are blocked on a deposit account of the Branch.



- (4) Insurers that offer compulsory motor third party liability insurance present a bank guarantee in accordance with the Statute of the National Bureau of Bulgarian Motor Insurers (NBBAZ). As of 31 March 2024, and 31 December 2023, Euroins Insurance AD, a subsidiary, provides a bank guarantee amounting to EUR 600 thousand in favor of the National Bank of Bulgaria. The funds securing the bank guarantee are blocked in the company's current account.
- (5) The subsidiary ERM Zapad EAD established a bank guarantee in favor of the Sofia Municipality in the amount of BGN 99 thousand for the restoration of the sidewalks during investment activities as of 31.3.2024 (31.12.2023 BGN 68 thousand).
- (6) As of 31 March 2023, by order of Electrohold Bulgaria EOOD, two bank guarantees were issued with a total amount of BGN 87 thousand (as of 31.12.2023 BGN 87 thousand). The Group acts as a guarantor, with funds restricted in favor of a commercial bank in the amount of BGN 19 558 thousand.
- (7) In 2023, the Group undertakes joint liability under a loan agreement with a third-party unrelated entity dated 27 September 2017, amounting to EUR 6 200 thousand. According to the agreement, both the borrower and lender can terminate the contract with a three-month notice period, effective from the end of the month of notification.

39.3 Guarantees and guarantees received

- (1) Guarantees in favor of the Group (in particular Eurohold Bulgaria AD) by Milena Milchova Gencheva, procurator of Eurohold Bulgaria AD BGN 3 300, maturity date 03.2024. Automatic renewal until the procurator is released from liability.
- (2) The Group's suppliers (in particular ERM Zapad EAD) have provided bank deposits as collateral in its favor for the performance of the contracts concluded with them for the supply of materials and services. The amount of valid guarantees as of 31 March 2024 is BGN 13 840 thousand (2023: BGN 14 822 thousand).
- (3) In accordance with the Rules for the Terms and Conditions for Granting Access to the Electricity Transmission and Distribution Networks, where it is stated that guarantee securities are to be provided by customers who meet the conditions for concluding transactions at freely negotiated prices, the amount of valid guarantees established in favour of the Company as at 31.3.2024 is BGN 3 323 thousand (31.12.2023: BGN 3 323 thousand).
- (4) According to the amendments in 2023 to the Renewable Energy Sources Act, producers from renewable energy sources are required to provide a guarantee during the connection procedure. The amount of valid guarantees established as of 31.3.2024 is BGN 601 thousand (31.3.2023 BGN 375 thousand).
- (5) As at 31.3.2024 in favour of the Electrohold ICT EAD are established guarantees for performance of concluded contracts for the total amount of BGN 738 thousand (2023: BGN 929 thousand).
- (6) Customers of the Electrohold Trade EAD have established bank guarantees in favour of the Group in the amount of BGN 903 thousand (31.12.2023: BGN 1 305 thousand). The issued bank guarantees secure the payments under contracts for sale of electricity and balancing.
- (7) As of 31 March 2024, performance guarantees under contracts in the amount of BGN 2 501 thousand have been established in favor of the Group (in particular, Electrohold EPC EOOD) (31.12.2023 – BGN 2 320 thousand).

39.4 Pledge of shares

In connection with a loan to a company from Automotive Subholding, which as of 31.3.2024 is not a related party, Eurohold Bulgaria AD has an established pledge of shares in a subsidiary.

In connection with financing under a package deal, Eurohold Bulgaria AD has established a pledge of shares of a subsidiary.

In connection with the financing of the business combination Eurohold Bulgaria AD, a pledge of shares of subsidiaries in the energy segment has been established.



40. Related parties

The structure of the economic Group is disclosed in *Note 1.2. Structure of economic group*.

Related parties within the Group are as follows:

o Starcom Holding AD, Bulgaria – main shareholder in Eurohold Bulgaria AD

Subsidiaries of Starcom Holding AD:

- O Starcom Finance EAD, Bulgaria
- Vedernik EAD, Bulgaria (since 17.08.2023)
- Quintar Capital Limited, Hong Kong China
- Hanson Asset Management Ltd, UK
- o Swiss Global Asset Management AG, Switzerland

Other investments:

- o Solars Energy AD, Bulgaria associate of Starcom Holding AD since October, 2022
- Euroins Romania Asigurare-Reasigurare S.A., Romania subsidiary of Euroins Insurance Group EAD with 98.57%. Loss of control as at 31.12.2023. Note 2.6. Material management judgements and accounting estimates
- EIG Re EAD associate of Euroins Insurance Group EAD as at 31.12.2023 29. Investments in associates and 37.1. Disposals and discontinued operations during 2023.

Balances with related parties		
	31.3.2024	31.12.2023
	BGN'000	BGN'000
Balances with owner company		
Receivables from repo transactions from Starcom Holding AD	-	4 538
Loans received from Starcom Holding AD	48 269	41 068
Subordinated debt – Starcom Holding AD	50 270	30 265
Other liabilities to Starcom Holding AD	3 980	2 673
Dividend liabilities to Starcom Holding AD	101	101
Balances with other related parties		
Subordinated debt – Starcom Finance EAD	25 000	25 000
Other liabilities to Starcom Finance EAD - interest on subordinated debt	375	420
Right-of-use asset - office from Hanson Asset Management Ltd, UK	682	757
Lease liabilities - Hanson Asset Management Ltd UK	691	775
Other receivables from Euroins Romania Insurance - Reinsurance S.A.,Romania	509	509
Liabilities under contract with Euroins Romania Insurance - Reinsurance S.A.,Romania for a loan of financial instruments with an annual interest		
rate of 7.0% and maturity on 05.12.2023, including:	3 728	3 671
-interest	501	444
Balances with associated companies		
Contract assets under reinsurance contracts held – EIG Re EAD	9 273	11 688
Other receivables – EIG Re EAD	-	117
Insurance and reinsurance contracts liabilities – EIG Re EAD	6 348	6 148



Transactions with related parties		
	31.3.2024	31.3.2023
	BGN'000	BGN'000
Transactions wit owner company		
Commission fee income from Starcom Holding AD	28	36
Revenue from services rendered to Starcom Holding AD	424	462
Interest income from Starcom Holding AD	66	228
Interest expenses on loans received from Starcom Holding AD	1 032	1 422
Transactions with other related companies		
Revenue from services rendered to Vedernik EAD	6	
Interest expense on leases (rights of use) from Hanson Asset Management Ltd UK	2	2
Depreciation expense on right-of-use assets from Hanson Asset Management Ltd UK	75	76
Interest expenses on loans received from Starcom Finance EAD	375	375
Interest expenses from Euroins Romania Insurance - Reinsurance S.A.,Romania	56	12
Transactions with associated companies		
Commission fee income from EIG-Re EAD	11	-

41. Events after the reporting period

- (1) At an extraordinary general meeting of shareholders of Eurohold Bulgaria AD on 30.5.2023, a decision was taken to issue warrants in the amount of up to 260 500 000 (two hundred and sixty million and five hundred thousand) non-available, registered, freely transferable shares. the warrant under the conditions of a public offering in accordance with the Public Offering of Securities Act, with an issue value of BGN 0.50 (fifty stotinki) each, which entitle the holders of the warrants to exercise within a 10-year period their right to subscribe the corresponding number shares (of the same type and class as the existing issue of the company's shares dematerilised, registered, non-privileged, with the right to 1 (one) vote in the general meeting of the company's shareholders, with the right to a dividend and the right to a liquidation share) the base asset of the warrants at an issue value of BGN 2.00 (two) per share at a warrant/share conversion ratio of 1:1, which Eurohold Bulgaria AD will issue in the event of a future capital increase/s, provided that the new shares are subscribed by the holders of warrants. The public offering of the warrant issue will be considered successfully completed only if at least 78 150 000 of the warrants offered, representing 30% (thirty percent) of the securities offered, are subscribed and fully paid.
- (2) In May 2024, the Group announced that it had initiated a request for arbitration proceedings at the International Center for Settlement of Investment Disputes in Washington, USA, against the Romanian state, seeking compensation for losses exceeding EUR 500 million. *Note 2.6.6. Loss of control of subsidiaries*.
- (3) In June 2024, the companies through which Eurohold Bulgaria AD owns the group entities Electrohold Eastern European Electric Company B.V. (EEEC) and Eastern European Electric Company II B.V. (EEEC II) successfully refinanced an existing debt of approximately EUR 500 million, originally incurred for the acquisition of the CEZ Group's business in Bulgaria in 2021, subsequent development, and investments in the energy sector.
 - EEEC B.V. and EEEC II B.V. concluded a successful financing deal for a new 5-year syndicated secured loan totaling EUR 460 million, along with additional debt financing of EUR 65 million with a repayment term of 5 years and 3 months. The funds raised from the new financing were used to refinance an existing syndicated loan of EUR 360 million at EEEC B.V. and obligations of EUR 125 million at EEEC II B.V., as well as for capital expenditures within the subsidiary energy companies in preparation for the liberalization of the electricity market.

The new financing achieves better terms, including interest cost savings until maturity in 2029. It also provides for a smoother repayment schedule under favorable conditions tailored to the energy group's operations, reflecting its strong performance over the past few years since acquisition by Eurohold Group.



Additionally, the newly raised financing includes EUR 15 million in capital expenditure (CAPEX) funding provided by the European Bank for Reconstruction and Development (EBRD) for ERM Zapad EAD, the group's subsidiary electricity distribution company. This funding aims to modernize and develop the electricity distribution network, thereby accelerating the company's investment program in anticipation of the upcoming liberalization of the electricity market.

- (4) On 11.06.2024 Eurohold Bulgaria AD prepaid early a loan to JP Morgan SE, amounting to EUR 15 084 thousand.
- (5) One of the major credit rating agencies in the world Fitch Ratings, confirmed a long-term 'B' rating with a stable outlook for Eurohold Bulgaria AD in June 2024.
- (6) Regulatory Changes

There is a public consultation scheduled at the Energy and Water Regulatory Commission (KEVR) regarding amendments to the Rules for Electricity Trading, related to changes in the balancing model and the subsequent gradual integration of the Independent Bulgarian Energy Exchange (IBEX) into European platforms for ancillary service providers. This may impact balancing costs.

No adjusting or other non-adjusting events occurred between the date of the consolidated financial statements and the date of their approval for issue.

4

Internal information 31 March 2024



INTERNAL INFORMATION

under Article 7 of Regulation (EU) No 596/2014 of the European Parliament and of the Council of 16 April 2014 on market abuse

Eurohold Bulgaria AD publicly discloses inside information pursuant to Article 7 of Regulation (EU) No 596/2014 of the European Parliament and of the Council to the Financial Supervision Authority, the Bulgarian Stock Exchange and the public through the financial media Extra News at the following internet address: www.x3news.com, where the inside information is available at the following link: http://www.x3news.com/?page=News&unigid=63ff460157e2d.

The publicly disclosed inside information can also be found on the website of Eurohold Bulgaria AD. www.eurohold.bg, where it is available in the "Internal Information" section at the following link: https://www.eurohold.bg/internal-information-645.html.

The disclosed financial information is available on the Company's website at the following link https://www.eurohold.bg/2022-786.html

The management of Eurohold Bulgaria AD believes that there is no other information that has not been publicly disclosed by it and that would be important to shareholders and investors in making an investment decision.

Assen Minchev, Executive Director of Eurohold Bulgaria AD

Milena Guencheva, *Prosecutor of Eurohold Bulgaria AD*

5

Additional information as at 31 March 2024



ADDITIONAL INFORMATION

to the interim condensed individual activity report for the period 1 January - 31 March 2024

pursuant to ORDINANCE No. 2 of 9 November 2021 on initial and subsequent disclosure of information in public offerings of securities and admission of securities to trading on a regulated market

1. Information about changes in accounting policies during the reporting period, the reasons for them and how they affect the issuer's financial result and equity

For the reporting period 1 January - 31 March 2024, there have been no changes in the accounting policies of the Eurohold Bulgaria Group.

2. Information about changes in the issuer's group of companies within the meaning of the Accounting Act, if it participates in such a group

For the reporting period 1 January - 31 March 2024, there were no changes in the group of companies of Eurohold Bulgaria AD.

3. Information on the results of organizational changes within the issuer, such as reorganization, sale of a group of companies within the meaning of the Accounting Act, in-kind contributions by the company, lease of property, long-term investments, discontinuation of operations

There were no organisational changes within the Eurohold Group during the reporting period.

4. An opinion of the governing body on the feasibility of the published forecasts for the current financial year, taking into account the results of the current quarter, as well as information on the factors and circumstances that will affect the achievement of the forecast results at least until the end of the current year

There are no published projections for 2024.

5. Data on the persons directly and indirectly holding at least 5 per cent of the votes in the general meeting at the end of the relevant quarter and the changes in the votes held by the persons for the period from the beginning of the current financial year to the end of the reporting period

Information according to the book of shareholders of Eurohold Bulgaria AD as of 31.03.2024.

	Name	Shares	% of equity
1.	Starcom Holding AD	130 454 157	50.08%
2.	KJK Fund II Sicav-Sif Balkan Discovery	28 116 873	10.79%
3.	Boston Management and Research, through the following funds managed by it: - Global Opportunities Portfolio, - Global Macro Portfolio, - Global Macro Absolute Return Advantage Portfolio, - Global Macro Capital Opportunities Portfolio.	22 144 922	8.50%
4.	SLS Holding AD	19 757 375	7.58%



	PIC Future, through the following funds managed by it:		
5.	- UPF Future	13 794 398	5.30%
	- PPF Future		
	- DPF Future		

6. Data on the shares held by the issuer's management and control bodies as of the end of the relevant quarter, as well as the changes that occurred for the period from the beginning of the current financial year to the end of the reporting period for each person separately

	Name	Shares	% of equity
1.	Dimitar Stoyanov Dimitrov	200	-
2.	Veleslay Hristoy	200	-

7. Information on pending judicial, administrative or arbitration proceedings concerning debts or claims amounting to at least 10 per cent of the issuer's equity capital; if the total value of the issuer's debts or claims in all proceedings exceeds 10 per cent of its equity capital, information shall be provided for each proceeding separately

There is no pending litigation or arbitration relating to the Company or any of its subsidiaries, with a value of the claim of at least 10 per cent of the equity of the Company.

8. Information on loans, guarantees or commitments granted by the issuer or its subsidiary to a person or its subsidiary, including related persons, indicating the nature of the relationship between the issuer and the person, the amount of principal outstanding, the interest rate, the final repayment date, the amount of the commitment, the terms and period of

Related party transactions for the period are disclosed in the Notes to the interim condensed standalone and interim condensed consolidated financial statements as at 31 March 2024. The terms on which the transactions were carried out do not deviate from market terms for this type of transaction.

02 August 2024

Assen Minchev,

Executive Director of Eurohold Bulgaria AD

Milena Guencheva,

Prosecutor of Eurohold Bulgaria AD

6

Appendix 4 31 March 2024



APPENDIX 4

to Art. 12, para. 1, point 1, Article 14 and Article 21, point 3, letter "a" and point 4, letter "a" of the REGULATION No. 2 of 9.11.2021 on initial and subsequent disclosure of information in the case of public offer of securities and admission of securities to trading on a regulated market

for the period 1 January - 31 March 2024.

- 1. No change in the persons exercising control over the company
- 2. Opening of insolvency proceedings for the company or its subsidiary and all material stages related to the proceedings

No insolvency proceedings were commenced for the Issuer or any of its subsidiaries during the reporting period 1 January - 31 March 2024.

3. Conclusion or execution of material transactions

All concluded transactions, including material ones, are disclosed in the following documents:

- > Interim condensed individual financial statements as at 31.03.2024.
- > Interim condensed individual report on the activities of Eurohold Bulgaria AD as at 31.03.2024.
- > Interim condensed consolidated financial statements of Eurohold Group as at 31.03.2024.
- > Eurohold Group's interim condensed consolidated management report as at 31.03.2024.
- 4. No decision to enter into, terminate or cancel a joint venture agreement
- 5. No change in the company's auditors and reasons for the change
- 6. There has been no commencement or termination of any legal or arbitration proceedings relating to the debts or claims of the company or its subsidiary, with a cost of the claim of at least 10 per cent of the equity of the company
- 7. Purchase, sale or pledge of shares in commercial companies by the issuer or its subsidiary
- There are none for the reporting period
- 8. Other circumstances that the company believes may be relevant to investors in deciding whether to acquire, sell or continue to hold the publicly offered securities

There are no other material circumstances that have not been disclosed in the public disclosure documents listed in item 3 above.

02 August 2024

Assen Minchev,

Executive Director of Eurohold Bulgaria AD

Milena Guencheva,

Prosecutor of Eurohold Bulgaria AD

7 Declaration of responsible persons



DECLARATION

Article 100n, paragraph 4, item 4 of POSA

The undersigned,

- 1. Assen Minchev Executive Director of Eurohold Bulgaria AD
- 2. Milena Guencheva Prosecutor of Eurohold Bulgaria AD
- **3.** Ivan Hristov Group financial controller of Eurohold Bulgaria AD (complier of the financial statements)

WE DECLARE that to the best of our knowledge:

- 1. The set of interim condensed consolidated financial statements for the first quarter of 2024 and Notes to them, prepared in accordance with applicable accounting standards, give a true and fair view of the assets and liabilities, financial position and profit or loss of Eurohold Bulgaria AD.;
- 2. The interim condensed consolidated management report as at 31.03.2024 contains a reliable overview of the development and performance of Eurohold Bulgaria AD, as well as a description of the main risks and uncertainties facing the company.

Declarators:

- 1. Assen Minchev
- 2. Milena Guencheva
- 3. Ivan Hristov